R. GLENN

HUBBARD

ANTHONY PATRICK

O'BRIEN



Economics


SIXTH EDITION



Practice, Engage, and Assess




- Enhanced eText—The Pearson eText gives students access to their textbook anytime, anywhere. In addition to note-taking, highlighting, and bookmarking, the Pearson eText offers interactive and sharing features. Students actively read and learn, through embedded and auto-graded practice, real-time data-graphs, animations, author videos, and more. Instructors can share comments or highlights, and students can add their own, for a tight community of learners in any class.
- Practice—Algorithmically generated homework and study plan exercises with instant feedback ensure varied and productive practice, helping students improve their understanding and prepare for quizzes and tests.
 Draw-graph exercises encourage students to practice the language of economics.





- **Learning Resources**—Personalized learning aids such as Help Me Solve This problem walkthroughs, Teach Me explanations of the underlying concept, and figure Animations provide on-demand help when students need it most.
- Adaptive Study Plan—Monitors each student's progress and offers a continuously personalized study plan based on his or her own homework, quiz, and test results. Includes unlimited practice exercises and the opportunity to prove mastery through quizzes based on recommended learning objectives.





- **Dynamic Study Modules**—With a focus on key topics, these modules work by continuously assessing student performance and activity in real time and, using data and analytics, provide personalized content to reinforce concepts that target each student's particular strengths and weaknesses.
- **Digital Interactives**—Focused on a single core topic and organized in progressive levels, each interactive immerses students in an assignable and auto-graded activity. Digital Interactives are also engaging lecture tools for traditional, online, and hybrid courses, many incorporating real-time data, data displays, and analysis tools for rich classroom discussions.



with MyEconLab®

• **Learning Catalytics**—Generates classroom discussion, guides lectures, and promotes peer-to-peer learning with real-time analytics. Students can use any device to interact in the classroom, engage with content, and even draw and share graphs.





- Real-Time Data Analysis Exercises—Using current macro data to help students understand the impact of changes in economic variables, Real-Time Data Analysis Exercises communicate directly with the Federal Reserve Bank of St. Louis's FRED® site and update as new data are available.
- Current News Exercises—Every week, current microeconomic and macroeconomic news stories, with accompanying exercises, are posted to MyEconLab. Assignable and auto-graded, these multi-part exercises ask students to recognize and apply economic concepts to real-world events.






- **Experiments**—Flexible, easy-to-assign, auto-graded, and available in Single and Multiplayer versions, Experiments in MyEconLab make learning fun and engaging.
- Reporting Dashboard—View, analyze, and report learning outcomes clearly and easily. Available via the Gradebook and fully mobile-ready, the Reporting Dashboard presents student performance data at the class, section, and program levels in an accessible, visual manner.









- **LMS Integration**—Link from any LMS platform to access assignments, rosters, and resources, and synchronize MyLab grades with your LMS gradebook. For students, new direct, single sign-on provides access to all the personalized learning MyLab resources that make studying more efficient and effective.
- **Mobile Ready**—Students and instructors can access multimedia resources and complete assessments right at their fingertips, on any mobile device.





Economics

The Pearson Series in Economics

Abel/Bernanke/Croushore

Macroeconomics*

Acemoglu/Laibson/List

Economics'

Bade/Parkin

Foundations of Economics*

Berck/Helfand

The Economics of the Environment

Bierman/Fernandez

Game Theory with Economic Applications

Blanchard

Macroeconomics*

Blau/Ferber/Winkler

The Economics of Women, Men, and Work

Boardman/Greenberg/Vining/ Weimer

Cost-Benefit Analysis

Cost-Denegu 11mary

Boyer

Principles of Transportation Economics

Branson

Macroeconomic Theory and Policy

Bruce

Public Finance and the American Economy

Carlton/Perloff

Modern Industrial Organization

Case/Fair/Oster

Principles of Economics*

Chapman

Environmental Economics: Theory, Application, and Policy

Cooter/Ulen

Law & Economics

Daniels/VanHoose

International Monetary & Financial Economics

Downs

An Economic Theory of Democracy

Ehrenberg/Smith

Modern Labor Economics

Farnham

Economics for Managers

Folland/Goodman/Stano

The Economics of Health and Health Care Fort

Sports Economics

Froyen

Macroeconomics

Fusfeld

The Age of the Economist

Gerber

International Economics*

González-Rivera

Forecasting for Economics and Business

Gordon

Macroeconomics*

Greene

Econometric Analysis

Gregory

Essentials of Economics

Gregory/Stuart

Russian and Soviet Economic Performance and Structure

Hartwick/Olewiler

The Economics of Natural Resource Use

Heilbroner/Milberg

The Making of the Economic Society

Heyne/Boettke/Prychitko

The Economic Way of Thinking

Holt

Markets, Games, and Strategic Behavior

Hubbard/O'Brien

Economics*

Money, Banking, and the Financial System*

Hubbard/O'Brien/Rafferty

Macroeconomics*

Hughes/Cain

American Economic History

Husted/Melvin

International Economics

Jehle/Reny

Advanced Microeconomic Theory

Johnson-Lans

A Health Economics Primer

Keat/Young/Erfle

Managerial Economics

Klein

Mathematical Methods for Economics

Krugman/Obstfeld/Melitz

International Economics: Theory & Policy*

Laidler

The Demand for Money

Leeds/von Allmen

The Economics of Sports

Leeds/von Allmen/Schiming Economics*

Lvnn

Economic Development: Theory and Practice for a Divided World

Miller

Economics Today*

Understanding Modern Economics

Miller/Benjamin

The Economics of Macro Issues

Miller/Benjamin/North

The Economics of Public Issues

Mills/Hamilton

Urban Economics

Mishkin

The Economics of Money, Banking, and Financial Markets*

The Economics of Money, Banking, and Financial Markets, Business School Edition*

Macroeconomics: Policy and Practice*

Murray

Econometrics: A Modern Introduction

O'Sullivan/Sheffrin/Perez

Economics: Principles, Applications and Tools*

Parkin

Economics*

Perloff

Microeconomics*

Microeconomics: Theory and Applications with Calculus*

Perloff/Brander

Managerial Economics and Strategy*

Phelps

Health Economics

Pindyck/Rubinfeld

Microeconomics*

Riddell/Shackelford/Stamos/

Schneider

Economics: A Tool for Critically Understanding Society

Roberts

The Choice: A Fable of Free Trade and Protection

Rohlf

Introduction to Economic Reasoning

Roland

Development Economics

Scherer

Industry Structure, Strategy, and Public Policy

Schiller

The Economics of Poverty and Discrimination

Sherman

Market Regulation

Stock/Watson

Introduction to Econometrics

Studenmund

Using Econometrics: A Practical Guide

Tietenberg/Lewis

Environmental and Natural Resource Economics Environmental Economics and Policy

Todaro/Smith

Economic Development

Waldman/Jensen

Industrial Organization: Theory and Practice

Walters/Walters/Appel/ Callahan/Centanni/

Maex/O'Neill Econversations: Today's Students Discuss Today's Issues

Weil

Economic Growth

Williamson

Macroeconomics

Economics

Sixth Edition

R. Glenn Hubbard

Columbia University

Anthony Patrick O'Brien

Lehigh University



Vice President, Business Publishing: Donna Battista

Executive Editor: David Alexander

Executive Development Editor: Lena Buonanno

Editorial Assistant: Michelle Zeng

Vice President, Product Marketing: Maggie Moylan

Director of Marketing, Digital Services and Products: Jeanette Koskinas

Senior Product Marketing Manager: Alison Haskins

Field Marketing Manager: Ramona Elmer Product Marketing Assistant: Jessica Quazza Team Lead, Program Management: Ashley Santora

Program Manager: Lindsey Sloan

Team Lead, Project Management: Jeff Holcomb

Project Manager: Carla Thompson Operations Specialist: Carol Melville Creative Director: Blair Brown Art Director: Jon Boylan

Vice President, Director of Digital Strategy and Assessment: Paul Gentile

Manager of Learning Applications: Paul DeLuca

Digital Editor: Denise Clinton

Director, Digital Studio: Sacha Laustsen
Digital Studio Manager: Diane Lombardo
Digital Studio Project Manager: Melissa Honig
Digital Studio Project Manager: Robin Lazrus
Digital Content Team Lead: Noel Lotz

Digital Content Project Lead: Courtney Kamauf

Full-Service Project Management and Composition: Cenveo® Publisher

Services

Interior Designer: Cenveo Publisher Services

Cover Designer: Jon Boylan
Cover Art: © Oleksiy Mark/Fotolia
Printer/Binder: RR Donnelley / Willard
Cover Printer: Phoenix Color / Hagerstown

Microsoft and/or its respective suppliers make no representations about the suitability of the information contained in the documents and related graphics published as part of the services for any purpose. All such documents and related graphics are provided "as is" without warranty of any kind. Microsoft and/or its respective suppliers hereby disclaim all warranties and conditions with regard to this information, including all warranties and conditions of merchantability, whether express, implied or statutory, fitness for a particular purpose, title and non-infringement. In no event shall Microsoft and/or its respective suppliers be liable for any special, indirect or consequential damages or any damages whatsoever resulting from loss of use, data or profits, whether in an action of contract, negligence or other tortious action, arising out of or in connection with the use or performance of information available from the services.

The documents and related graphics contained herein could include technical inaccuracies or typographical errors. Changes are periodically added to the information herein. Microsoft and/or its respective suppliers may make improvements and/or changes in the product(s) and/or the program(s) described herein at any time. Partial screen shots may be viewed in full within the software version specified.

Microsoft® and Windows® are registered trademarks of the Microsoft Corporation in the U.S.A. and other countries. This book is not sponsored or endorsed by or affiliated with the Microsoft Corporation.

FRED ® is a registered trademark and the FRED ® Logo and ST. LOUIS FED are trademarks of the Federal Reserve Bank of St. Louis. http://research.stlouisfed.org/fred2/

Copyright © 2017 by Pearson Education, Inc. or its affiliates. All Rights Reserved. Manufactured in the United States of America. This publication is protected by copyright, and permission should be obtained from the publisher prior to any prohibited reproduction, storage in a retrieval system, or transmission in any form or by any means, electronic, mechanical, photocopying, recording, or otherwise. For information regarding permissions, request forms, and the appropriate contacts within the Pearson Education Global Rights and Permissions department, please visit www.pearsoned. com/permissions/.

Acknowledgments of third-party content appear in the appropriate section within the text.

PEARSON, ALWAYS LEARNING, and MYECONLAB $^{\otimes}$ are exclusive trademarks owned by Pearson Education, Inc. or its affiliates in the U.S. and/or other countries.

Unless otherwise indicated herein, any third-party trademarks, logos, or icons that may appear in this work are the property of their respective owners, and any references to third-party trademarks, logos, icons, or other trade dress are for demonstrative or descriptive purposes only. Such references are not intended to imply any sponsorship, endorsement, authorization, or promotion of Pearson's products by the owners of such marks, or any relationship between the owner and Pearson Education, Inc., or its affiliates, authors, licensees, or distributors.

Library of Congress Cataloging-in-Publication Data

Names: Hubbard, R. Glenn, author. | O'Brien, Anthony Patrick, author.

Title: Economics / R. Glenn Hubbard, Columbia University, Anthony Patrick
O'Brien, Lehigh University.

Description: Sixth Edition. | Boston: Pearson, 2015. | Revised edition of the authors' Economics. | Includes bibliographical references and index. Identifiers: LCCN 2015043546 | ISBN 9780134105840 | ISBN 0134105842 Subjects: LCSH: Economics—Textbooks.

Classification: LCC HB171.5 .H79 2015 | DDC 330—dc23 LC record available at http://lccn.loc.gov/2015043546

10 9 8 7 6 5 4 3 2 1



For Constance, Raph, and Will

—R. Glenn Hubbard

For Cindy, Matthew, Andrew, and Daniel

—Anthony Patrick O'Brien



ABOUT THE **AUTHORS**



Glenn Hubbard, policymaker, professor, and researcher. R. Glenn Hubbard is the dean and Russell L. Carson Professor of Finance and Economics in the Graduate School of Business at Columbia University and professor of economics in Columbia's Faculty of Arts and Sciences. He is also a research associate of the National Bureau of Economic Research and a director of Automatic Data Processing, Black Rock Closed-End Funds, and MetLife. He received his Ph.D. in economics from Harvard University in 1983. From 2001 to 2003, he served as chairman of the White House Council of Economic Advisers

and chairman of the OECD Economic Policy Committee, and from 1991 to 1993, he was deputy assistant secretary of the U.S. Treasury Department. He currently serves as co-chair of the nonpartisan Committee on Capital Markets Regulation. Hubbard's fields of specialization are public economics, financial markets and institutions, corporate finance, macroeconomics, industrial organization, and public policy. He is the author of more than 100 articles in leading journals, including American Economic Review, Brookings Papers on Economic Activity, Journal of Finance, Journal of Financial Economics, Journal of Money, Credit, and Banking, Journal of Political Economy, Journal of Public Economics, Quarterly Journal of Economics, RAND Journal of Economics, and Review of Economics and Statistics. His research has been supported by grants from the National Science Foundation, the National Bureau of Economic Research, and numerous private foundations.



Tony O'Brien, award-winning professor and researcher. Anthony Patrick O'Brien is a professor of economics at Lehigh University. He received his Ph.D. from the University of California, Berkeley, in 1987. He has taught principles of economics for more than 20 years, in both large sections and small honors classes. He received the Lehigh University Award for Distinguished Teaching. He was formerly the director of the Diamond Center for Economic Education and was named a Dana Foundation Faculty Fellow and Lehigh Class of 1961 Professor of Economics. He has been a visiting professor at the University of

California, Santa Barbara, and the Graduate School of Industrial Administration at Carnegie Mellon University. O'Brien's research has dealt with issues such as the evolution of the U.S. automobile industry, the sources of U.S. economic competitiveness, the development of U.S. trade policy, the causes of the Great Depression, and the causes of black—white income differences. His research has been published in leading journals, including American Economic Review, Quarterly Journal of Economics, Journal of Money, Credit, and Banking, Industrial Relations, Journal of Economic History, and Explorations in Economic History. His research has been supported by grants from government agencies and private foundations.

BRIEF CONTENTS

Preface A Word of Thanks	P-1 P-29	PART 5: Market Structure and Firm Strategy	
PART 1: Introduction		Chapter 12: Firms in Perfectly Competitive Markets	406
Chapter 1: Economics: Foundations and Models	2	Chapter 13: Monopolistic Competition: The Competitive Model in a More Realistic Setting	442
Appendix: Using Graphs and Formulas	27	Chapter 14: Oligopoly: Firms in Less Competitive	
Chapter 2: Trade-offs, Comparative Advantage, and the Market System	40	Markets Chapter 15: Monopoly and Antitrust Policy	470 498
Chapter 3: Where Prices Come From: The Interaction of Demand and Supply	72	Chapter 16: Pricing Strategy	530
Chapter 4: Economic Efficiency, Government Price Setting, and Taxes	108	PART 6: Labor Markets, Public Choice, conthe Distribution of Income	nd
Appendix: Quantitative Demand and Supply Analysis	141	Chapter 17: The Markets for Labor and Other Factors of Production	556
PART 2: Markets in Action: Policy and Applications		Chapter 18: Public Choice, Taxes, and the Distribution of Income	594
Chapter 5: Externalities, Environmental Policy, and Public Goods	146	PART 7: Macroeconomic Foundations a	ınd
Chapter 6: Elasticity: The Responsiveness of Demand and Supply	182	Long-Run Growth	
Chapter 7: The Economics of Health Care	216	Chapter 19: GDP: Measuring Total Production and Income	630
DART 2. Firms in the Demonstration and		Chapter 20: Unemployment and Inflation	656
PART 3: Firms in the Domestic and International Economies		Chapter 21: Economic Growth, the Financial System, and Business Cycles	694
Chapter 8: Firms, the Stock Market, and Corporate Governance	250	Chapter 22: Long-Run Economic Growth: Sources and Policies	730
Appendix: Tools to Analyze Firms' Financial Information	275	PART 8: Short-Run Fluctuations	
Chapter 9: Comparative Advantage and the Gains from International Trade	284	Chapter 23: Aggregate Expenditure and Output in the Short Run	770
PART 4: Microeconomic Foundations:		Appendix: The Algebra of Macroeconomic Equilibrium	812
Consumers and Firms		Chapter 24: Aggregate Demand and Aggregate Supply	
Chapter 10: Consumer Choice and Behavioral Economic	s 318	Analysis	814
Appendix: Using Indifference Curves and Budget Lines to Understand Consumer Behavior	350	Appendix: Macroeconomic Schools of Thought	851
Chapter 11: Technology, Production, and Costs	364		
Appendix: Using Isoquants and Isocost Lines to Understand Production and Cost	393		

1-1

I-4

C-1

PART 9: Monetary and Fiscal Policy		PART 10: The International Economy	
Chapter 25: Money, Banks, and the Federal		Chapter 29: Macroeconomics in an Open Economy	1016
Reserve System	856	Chapter 30: The International Financial System	1044
Chapter 26: Monetary Policy	894	Appendix: The Gold Standard and	
Chapter 27: Fiscal Policy	938	the Bretton Woods System	1066
Appendix: A Closer Look at the Multiplier	979	Glossary	G-1

984

Company Index

Subject Index

Credits

Chapter 28: Inflation, Unemployment, and

Federal Reserve Policy



CONTENTS

A Word of Thanks P-29 PART 1: Introduction CHAPTER 1: Economics: Foundations and Models 2 Will Smart Devices Revolutionize Health Care? 3 1.1 Three Key Economic Ideas 4 People Are Rational 5 People Respond to Economic Incentives 5 Making the Connection: Does Health Insurance Give People an Incentive to Become Obese? 5 Optimal Decisions Are Made at the Margin 5 Solved Problem 1.1: Orastre Makes a Decision at the Margin 7 IL 2 The Economic Problem That Every Society Must Solve Making the Connection: It's Saturday Afternoon; Why Arren't You at the Game? 9 What Goods and Services Will Be Produced? 10 Who Will Receive the Goods and Services Produced? 10 Who Will Receive the Goods and Services Produced? 10 Who Will Receive the Goods and Services Produced? 10 Centrally Planned Economics versus Market Economies Market Economies Maker Economies Maker Economie Models 12 The Role of Assumptions in Economic Models 13 Forming and Testing Hypotheses in Economic Models 13 Forming and Testing Hypotheses in Economic Models 15 Forming and Testing Hypotheses in Economic Models 15 Formida and Testing Hypotheses in Economic Models 15 Formida normative Analysis with Normative Analysis 15 Economics as a Social Science 15 Making the Connection: Should Medical School Be Free? 16 An Inside Look: Smart Medical Devices—Right Before Your Very Eyes 20 **Chapter Summary and Problems 22 **Chapter Summary and Problems 23 **Tree Role of Medical Science 315 **The Role of Sasumptions in Economic From 17 **Conclusion 4 **Appendix: Using Graphs and Formulas 27 **Graphs of One Variable 29 **Chapter Summary and Problems and Applications 33 **Soluce Problem 2.1: Drawing a Production Possibilities Frontier of Tesla Motors Face Trade-offs 2.1: Drawing a Production Possibilities Frontier of Tesla Motors Face Trade-offs 2.1: Drawing a Production Possibilities Frontier of Tesla Motors Face Trade-offs 2.1: D	Preface	P-1	Taking into Account More Than Two Variables	
Determining Cause and Effect Are Graphs of Economic Relationships Always Straight Lines? Slopes of Nonlinear Curves 31 Always Straight Lines? Slopes of Nonlinear Curves 32 Always Straight Lines? Slopes of Nonlinear Curves 33 Always Straight Lines? Slopes of Nonlinear Curves 34 Formulas for a Percentage Change 55 Formulas for the Areas of a Rectangle and 6 a Triangle 6 Summary of Using Formulas 7 Triangle 7 Solved Problem 1.1: Orasure Makes a Decision 8 at the Margin 7 Solved Problem 1.1: Orasure Makes a Decision 8 at the Margin 1.2 The Economic Problem That Every Society Must Solve Making the Connection: It's Saturday Afternoon; Why Aren't You at the Game? What Goods and Services Will Be Produced? How Will the Goods and Services Produced? Who Will Receive the Goods and Services Produced? The Modern "Mixed" Economy 11 The Modern "Mixed" Economy 11 The Modern "Mixed" Economy 11 The Modern "Mixed" Economic Models 12 The Role of Assumptions in Economic Models 13 Positive Analysis with Normative Analysis 14 Positive Analysis with Normative Analysis 15 Economics as a Social Science 15 Making the Connection: Should Medical 25 Making the Connection: Should Medical 26 Positive Analysis with Normative Analysis 17 Positive Analysis with Normative Analysis 18 Porming and Tewing Hypotheses in Economic Models 19 An Inside Look: Smart Medical Devices—Right 19 Making the Connection: Should Medical 21 Refore Your Yery Eyes 20 **Chapter Summary and Problems 21 Refore Your Yery Eyes 20 **Chapter Summary and Problems 21 Refore Your Yery Eyes 20 **Chapter Summary and Problems 21 Report Let This Happen to You Don't Confuse 4 Appendix: Using Graphs and Formulas 27 Rependix: Using Graphs and Formulas 28 Appendix: Using Graphs and Formulas 29 **Chapter Summary and Problems 21 Report Let This Happen to You Don't Confuse 4 Appendix: Using Graphs and Formulas 21 Comparative Advantage and Comparative Advantage 22 Repression of Accounting the Accountin	A Word of Thanks	P-29		
CHAPTER 1: Economics: Foundations and Models 2			Positive and Negative Relationships	32
Always Straight Lines? Always Straight Lines? Always Straight Lines? Slopes of Nonlinear Curves Slopes of Nonlinear Curves Always Straight Lines? Slopes of Nonlinear Curves Slopes of Nonlinear Curves Always Straight Lines? Slopes of Nonlinear Curves Slopes of Nonlinear Curves Always Straight Lines? Slopes of Nonlinear Curves Always Permulas Formula for a Percentage Change Formula for a Percentage Change Formulas for the Areas of a Rectangle and a Triangle Summary of Using Formulas Formulas for the Areas of a Rectangle and a Triangle Chapter 2 It offectories Advantage, and the Market System Advantage and Trade Specialization and Gains from Trade Always Always and Four Line Always and Form Line Always and Form Trade Always Always Always and Form Trade Advantage and Trade Specialization and Gains from Trade Always Always Always and Form Trade Always Always Always Always and Form Trade Always	DART 1. Introduction		Determining Cause and Effect	32
CHAPTER 1: Economics: Foundations and Models Vill Smart Devices Revolutionize Health Care? 1.1 Three Key Economic Ideas 1.1 Three Key Economic Ideas 1.2 The Respond to Economic Incentives Give People an Incentive to Become Obese? Optimal Decisions Are Made at the Margin Solved Problem 1.1: OraSure Makes a Decision at the Margin 1.2 The Economic Problem That Every Society Must Solve Making the Connection: It's Saturday Afternoon; Why Aren't You at the Game? Why Aren't You at the Game? Why Aren't You at the Game? Whowill the Goods and Services Will Be Produced? How Will the Goods and Services Be Produced? Octentrally Planned Economics versus Market Economic Making the Connection: The Modern Mixed* Economy Efficiency and Equity 1.2 The Role of Assumptions in Economic Models Formulas for a Percentage Change Formulas for the Areas of a Rectangle and a Triangle Summary of Using Formulas Froblems and Applications Advantage, and the Market System 4dvantage, and the Market System 4dvantage and Trade Specialization and Gains from Trade 12.2 Comparative Advantage and Trade Specialization and Gains from Trade 13.2 Comparative Advantage and the Gains from Trade 14.2 Comparative Advantage and the Gains from Trade 15.3 Economic Models 16.3 Absolute Advantage and the Gains from Trade 17.4 Microeconomics and Macroeconomics 17.5 A Preview of Important Economic Models 18.5 Choole Be Free? 19.6 Making the Connection: 19.6 Should Be Free? 10.7 The Gains from Trade 19.7 The Market System 19.8 The Market System 19.8 The Market System 19.8 The Market System in Action: How Do You 19.8	PART I. IIIIIOGUCIIOII		Are Graphs of Economic Relationships	
Contact Cont			Always Straight Lines?	34
Will Smart Devices Revolutionize Health Care? 1.1 Three Key Economic Ideas 1.2 People Respond to Economic Incentives Making the Connection: Does Health Insurance Give People an Incentive to Become Obese? Optimal Decisions Are Made at the Margin Solved Problem 1.1: OraSure Makes a Decision at the Margin 1.2 The Economic Problem That Every Society Must Solve Making the Connection: It's Saturday Afternoon; Why Aren't You at the Game? Why Aren't You at the Game? Why Aren't You at the Game? Who Will Receive the Goods and Services Produced? How Will the Goods and Services Produced? Who Will Receive the Goods and Services Produced? The Modern "Mixed" Economies versus Market Economies The Modern "Mixed" Economy The Role of Assumptions in Economic Models Torming and Testing Hypotheses in Economic Models Torming and Testing Hypotheses in Economic Models Torming and Testing Hypotheses in Economic Models Tormit And Testing Hypotheses in Economic Models Positive Analysis with Normative Analysis Economics as a Social Science Positive Analysis with Normative Analysis Tormit Let This Happen to You Don't Confuse Positive Analysis with Normative Analysis Torming and Testing Hypotheses in Economic Models Torming and Testing Hypotheses in Economic Mypotheses in Economic Mypotheses in Economic Mypotheses in Economic Mypotheses in Economic Myp	CHAPTER 1: Economics: Foundations		Slopes of Nonlinear Curves	34
Formulas for the Areas of a Rectangle and a Triangle Summary of Using Formulas 37	and Models	2	Formulas	34
1.1 Three Key Economic Ideas People Are Rational People Are Rational Solve People Are Rational Give People and Incentive to Become Obese? Optimal Decisions Are Made at the Margin Solved Problem 1.1: OraSure Makes a Decision at the Margin 1.2 The Economic Problem That Every Society Must Solve Making the Connection: It's Saturday Afternoon; Why Aren't You at the Game? What Goods and Services Will Be Produced? How Will the Goods and Services Be Produced? Who Will Receive the Goods and Services Produced? The Modern "Mixed" Economics versus Market Economic Models The Role of Assumptions in Economic Models The Role of Assumptions in Economic Models Toming and Testing Hypotheses in Economic Models Toming and Testing Marginal Opportunity Costs Absolute Advantage and Trade Absolute Advantage and Trade Absolute Advantage and Comparative Advantage Tomity and Testing Hypotheses in Economic Models Tomity Analysis with Normative Analysis Ton't Let This Happen to You Don't Confuse Advantage Solved Problem 2.1: Oramartive Advantage Absolute Advantage and Trade Absolute Advantage and Comparative Advantage Tomporative Advantage Tomporative Advantage Advantage Tomporative Advantage Tompo	Will Count Desire Desire Desire Health Count	2	Formula for a Percentage Change	35
People Respond to Economic Incentives Feople Respond to Economic Incentives Making the Connection: Does Health Insurance Give People an Incentive to Become Obese? Optimal Decisions Are Made at the Margin Solved Problem 1.1: OraSure Makes a Decision at the Margin 7 2.1 The Economic Problem That Every Society Must Solve Making the Connection: It's Saturday Afternoon: Why Aren't You at the Game? What Goods and Services Will Be Produced? How Will the Goods and Services Be Produced? Own Will Receive the Goods and Services Produced? Centrally Planned Economics Market Economics Market Economics 10 The Modern "Mixed" Economy Efficiency and Equity 11 The Role of Assumptions in Economic Models Forming and Testing Hypotheses in Economic Models Positive Analysis with Normative Analysis 14 Don't Let This Happen to You Don't Confuse Positive Analysis with Normative Analysis Economics as a Social Science Positive Analysis with Normative Analysis Economics as a Social Science Positive Analysis with Normative Analysis Economics and Macroeconomics 17 1.5 A Preview of Important Economic Terms 17 Conclusion Appendix: Using Graphs and Formulas 27 Key Ferms, Summory, Review Questions, Problems and Applications 28 Summary of Using Formulas 37 CHAPTER 2: Trade-offs, Comparative Advantage, and the Market System 4d. Chapter Optourity Costs Graphs of Two Variable 51 CHAPTER 2: Trade-offs, Comparative Advantage, and the Market System 4d. Advantage, and the Market System 4d. Advantage, and the Market System 4d. Advantage and the Market System 4dountage 48 Absolute Advantage and Trade 48 Absolute Advantage and Comparative Advantage 51 Absolute Advantage and Comparative Advantage 60 Comparative Advantage and Comparative Advantage 70 Advantage 71 Advantage 71 Advantage 72 Advantage 73 Advantage 74 Advantage 75 Advant				
People Respond to Economic Incentives Making the Connection: Does Health Insurance Give People an Incentive to Become Obese? Optimal Decisions Are Made at the Margin 7 Solved Problem 1.1: OraSure Makes a Decision at the Margin 7 1.2 The Economic Problem That Every Society Must Solve Making the Connection: It's Saturday Afternoon: Why Aren't You at the Game? 9 What Goods and Services Will Be Produced? 10 How Will the Goods and Services Be Produced? 10 Who Will Receive the Goods and Services Be Produced? 10 The Modern "Mixed" Economics Market Economics 10 The Modern "Mixed" Economy 11 Efficiency and Equity 12 Comparative Advantage and the Gains from Trade 13 Economic Models 13 Positive Analysis with Normative Analysis 14 Don't Let This Happen to You Don't Confuse Positive Analysis with Normative Analysis 14 Don't Let This Happen to You Don't Confuse Positive Analysis with Normative Analysis 15 Economics So a Social Science 15 Making the Connection: Should Medical School Be Free? 16 An Inside Look: Smart Medical Devices—Right Before Your Very Eyes 20 *Chapter Summary and Problems 21 Key Ferns, Summory, Review Questions, Problems and Applications 37 Problems and Applications 38 Advantage, Oraphs of Owariable Chapter Questions, Problems and Applications 39 Problem An Inside Look: You're Going to Need a MUCH CHAPTER 2: Trade-offs, Comparative Advantage, Advantage, and the Market System 40 Advantage, Production Possibilities Frontiers and Opportunity Costs 41 Advantage and Eportucity Cost and Housework Advantage and Economic Growth 42 Comparative Advantage and the Gains from Trade 48 Absolute Advantage and the Gains from Trade 49 Absolute Advantage and the Gains from Trade 40 Absolute Advantage and Comparative Advantage 40 Absolute Advantage and Comparative Advantage 41 Absolute Advantage and the Gains from Trade 42 Absolute Advantage and Comparative Advantage 43 Absolute Advantage and the Gains from Trade 44 Absolute Advantage and the Gains from Trade 45 Absolute Advantage and the Gains from Trade 46 Absolute Advant				36
Making the Connection: Does Health Insurance Give People an Incentive to Become Obese? Optimal Decisions Are Made at the Margin 3 the Margin 3 the Margin 4 the Margin 4 the Margin 5 the Connomic Problem That Every Society Must Solve Making the Connection: It's Saturday Afternoon; Why Aren't You at the Game? What Goods and Services Will Be Produced? How Will the Goods and Services Be Produced? Who Will Receive the Goods and Services Produced? Ocentrally Planned Economies versus Market Economies Market Economies Market Economies Market Economic Modern "Mixed" Economy 11 Efficiency and Equity 12 13. Economic Models The Role of Assumptions in Economic Models Positive and Normative Analysis Positive and Normative Analysis Positive Analysis with Normative Analysis Positive Analysis with Normative Analysis School Be Free? 14. Microeconomics and Macroeconomics 15. A Preview of Important Economic Terms 16. A Inside Look: Smart Medical Devices—Right Before Your Very Eyes 20 *Chapter 2: Trode-offs, Comporative Advantage, and the Market System 40 Managers at Tesla Motors Face Trade-offs 41 Advantage sand Houseton Possibilities Frontiers and Opportunity Costs and Opportunity Costs Appendix: Using Graphs and Formulas 7 Increasing Marginal Opportunity Costs Advantage and Irade Absolute Advantage and Trade Advantage Advantage Comparative Advantage and Comparative Advantage Advantage Comparative Advantage Advantage Comparative Advantage Advantage Advantage Comparative Advantage Advantage Comparative Advantage Advantage Solved Problem 2.2: Comparative Advantage Advantage Advantage Absolute Advantage and Comparative Advantage Comparative Advantage Advantage Advantage Comparative Advantage Advantage Advantage Compa			Summary of Using Formulas	37
Give People an Incentive to Become Obese? Optimal Decisions Are Made at the Margin Solved Problem 1.1: OraSure Makes a Decision at the Margin 1.2 The Economic Problem That Every Society Must Solve Making the Connection: It's Saturday Afternoon; Why Aren't You at the Game? Why Will the Goods and Services Will Be Produced? How Will the Goods and Services Will Be Produced? How Will the Goods and Services Be Produced? How Will the Goods and Services Be Produced? Who Will Receive the Goods and Services Produced? The Modern "Mixed" Economies versus Market Economies The Modern "Mixed" Economy Tefficiency and Equity Tefficiency and Equity The Role of Assumptions in Economic Models The Role of Assumptions in Economic Models Toonit Let This Happen to You Don't Confuse Positive Analysis with Normative Analysis Pon't Let This Happen to You Don't Confuse Positive Analysis with Normative Analysis Economics as a Social Science The Making the Connection: Should Medical School Be Free? An Inside Look: Smart Medical Devices—Right Before Your Very Eyes Chapter Summary, Review Questions, Problems and Applications Appendix: Using Graphs and Formulas Tonclusion Appendix: Using Graphs and Formulas An Inside Look: You're Going to Need a MUCH CHAPTER 2: Trade-offs, Comparative Advantage, Advantage, and the Market System And Quotition Possibilities Frontier Advantage, and Opportunity Costs and Production Possibilities Frontier Solved Problem 2.1: Drawing a Production Possibilities Frontier Solved Problem 2.1: Comparative Advantage and Trade Specialization and Gains from Trade Absolute Advantage and Trade Solved Problem 2.2: Comparative Advantage Advanta)	Problems and Applications	37
Optimal Decisions Are Made at the Margin Solved Problem 1.1: OraSure Makes a Decision at the Margin 1.2 The Economic Problem That Every Society Must Solve Making the Connection: It's Saturday Afternoon; Why Aren't You at the Game? What Goods and Services Will Be Produced? How Will the Goods and Services Be Produced? Who Will Receive the Goods and Services Produced? Who Will Receive the Goods and Services Produced? The Modern "Mixed" Economics versus The Modern "Mixed" Economy The Role of Assumptions in Economic Models The Role of Assumptions in Economic Models Tomity Analysis Tomity Analysis The This Happen to You Don't Confuse Positive Analysis with Normative Analysis The Conclusion An Inside Look: Smart Medical Devices—Right Before Your Very Eyes Key Jerms, Summary, Review Questions, Problems and Applications The Logal Basis of a Successful Market System Making the Connection: An Elementary Case of Copyright Conclusion Appendix: Using Graphs and Formulas Graphs of Two Variables Advantage, and Thead Managers at Tesla Motors Face Trade-offs 1.1 Advantage and Opportunity Costs and O		_		
Solved Problem 1.1: OraSure Makes a Decision at the Margin 7 1.2 The Economic Problem That Every Society 8 Making the Connection: It's Saturday Afternoon; Why Aren't You at the Game? 9 What Goods and Services Will Be Produced? 10 How Will the Goods and Services Be Produced? 10 Centrally Planned Economics versus 6 Market Economic Models 7 The Modern "Mixed" Economy 11 Efficiency and Equity 12 1.3 Economic Models 13 Ponit Let This Happen to You Don't Confuse Positive Analysis with Normative Analysis 15 Economics as a Social Science 15 Making the Connection: Should Medical School Be Free? 16 1.4 Microeconomics and Macroeconomics 17 1.5 A Preview of Important Economic Terms 17 Conclusion 19 Advantage at Tesla Motors Face Trade-offs 41 Cappendix: Using Graphs and Formulas 27 Graphs of One Variable 6 Managers at Tesla Motors Face Trade-offs 42 2.1 Production Possibilities Frontier of Posla Motors 44 End Opportunity Costs 6 42.1 Production Possibilities Frontier 6 2.1 Production Possibilities Frontier 6 2.1 Production Possibilities Frontier 6 2.1 Production Possibilities Frontier 6 2.2 Comparative Consisibilities Frontier 6 2.3 Prosting a Production Possibilities Frontier 6 2.4 Production Possibilities Frontier 6 2.5 Prosting and Production Possibilities Frontier 6 2.5 Prosting and Production Possibilities Frontier 6 2.6 Problem 2.1: Drawing a Production Possibilities Frontier 6 2.1 Production Possibilities Frontier 6 2.2 Comparative Advantage and Trade 48 2.2 Comparative Advantage and Trade 48 2.3 Production Possibilities Frontier 6 2.2 Comparative Advantage and Trade 48 2.3 Producti	•) 7	CHAPTER 2: Trade-offs, Comparative	
1.2 The Economic Problem That Every Society Must Solve 8 Making the Connection: It's Saturday Afternoon; Why Aren't You at the Game? 9 What Goods and Services Will Be Produced? 10 How Will the Goods and Services Produced? 10 Mow Will the Goods and Services Produced? 10 Mow Will Receive the Goods and Services Produced? 10 Increasing Marginal Opportunity Costs 46 Economic Growth 47 Centrally Planned Economies versus Market Economies 10 The Modern "Mixed" Economy 11 Specialization and Gains from Trade 48 Absolute Advantage and Trade 48 Absolute Advantage and the Gains from Trade 49 Absolute Advantage and Comparative Advantage 51 Advantage and Trade 40 Advantage and Trade 51 Advantage and Trade 51 Advantage and Trade 52 Advantage and Trade 52 Advantage and Trade 53 Advantage and Trade 54 Advantage and Trade 56 Advantage and Trade 56 Advantage and Trade 57 Advantage and Trade 57 Advantage and Trade 58 Advantage and Trade 59 Advantage and Trade 59 Advantage and Comparative Advantage 51 Advantage and Trade 51 Advantage and Comparative Advantage 51 Advantage and the Gains from Trade 51 Advantage and the Gains from Trade 52 Advantage and the Gains from Trade 51 Advantage 52 Advantage 53 Advantage 54 Advantage 54 Advantage 54 Advantage 54 Advantage 54 Advantage 55 Advantage 56 Advantage 57 An Inside Look: Smart Medical Devices—Right 56 An Inside Look: Smart Medical Devices—Right 57 An Inside Look: You're Going to Need a MUCH 57 An Inside Look: You're Going to Need a MUCH 57	Solved Problem 1.1: OraSure Makes a Decision	/		40
Must Solve8and Opportunity Costs42Making the Connection: It's Saturday Afternoon; Why Aren't You at the Game?9Solved Problem 2.1: Drawing a Production44Why Aren't You at the Goade?10Possibilities Frontier for Tesla Motors44How Will the Goods and Services Be Produced?10Increasing Marginal Opportunity Costs46Who Will Receive the Goods and Services Produced?10Economic Growth47Centrally Planned Economies versus2.2 Comparative Advantage and Trade48Market Economies10Specialization and Gains from Trade48Market Economic Models12Comparative Advantage and the Gains from Trade48Ifficiency and Equity12Comparative Advantage and the Gains from Trade5013 Economic Models13Absolute Advantage and Comparative Advantage51The Role of Assumptions in Economic Models13Advantage51Positive Analysis in Hypotheses in Economic Models13Advantage51Pon't Let This Happen to You Don't ConfuseAdvantage51Positive Analysis with Normative Analysis15Solved Problem 2.2: Comparative Advantage51Baking the Connection: Should Medical48Making the Connection: Comparative Advantage52Making the Connection: Should Medical23. The Market System54School Be Free?16The Circular Flow of Income551.5 A Preview of Important Economic Terms17The Gains from Free Markets56Chapter Summ		7		41
Making the Connection:It's Saturday Afternoon; Why Aren't You at the Game?Graphing the Production Possibilities Frontier Solved Problem 2.1:42What Goods and Services Will Be Produced? How Will the Goods and Services Produced? Who Will Receive the Goods and Services Produced? Who Will Receive the Goods and Services Produced? Who Will Receive the Goods and Services Produced? Centrally Planned Economies versus10Possibilities Frontier for Tesla Motors Hercasting Marginal Opportunity Costs44Market Economic Growth47472.2 Comparative Advantage and Trade48Specialization and Gains from Trade48The Modern "Mixed" Economy11Absolute Advantage versus Comparative Advantage Comparative Advantage and the Gains from Trade511.3 Economic Models Torning and Testing Hypotheses in Economic Models Positive and Normative Analysis14Don't Let This Happen to You Don't ConfuseAdvantage Advantage and the Gains from Trade52Positive Analysis with Normative Analysis15Solved Problem 2.2: Comparative Advantage and the Gains from Trade52Making the Connection:50Making the Connection:53Making the Connection:50Making the Connection:541.5 A Preview of Important Economic Terms17The Gains from Trade541.5 A Preview of Important Economic Terms17The Market System541.5 A Preview of Important Economic Terms17The Market System in Action: How Do You57Making the Connection:An Inside Look: You're Going to Need a MUCH57 <t< td=""><td></td><td></td><td></td><td></td></t<>				
Why Aren't You at the Game? What Goods and Services Will Be Produced? How Will the Goods and Services Be Produced? Who Will Receive the Goods and Services Produced? Who Will Receive the Goods and Services Produced? Centrally Planned Economies versus Market Economies The Modern "Mixed" Economy 11 Before Your Very Eyes Appendix: Using Graphs and Formulas Graphs of One Variables Possibilities Frontier for Tesla Motors Advantage and Trade Possibilities Frontier for Tesla Motors Advantage and Trade Absolute Advantage and Trade Absolute Advantage and Trade Absolute Advantage versus Comparative Advantage Economic Models Don't Let This Happen to You Don't Confuse Absolute Advantage and the Gains from Trade Absolute Advantage and the Gains from Trade Absolute Advantage and Comparative Advantage Absolute Advantage and Comparative Absolute Advantage and Trade Absolute Advantage and Comparative Advantage Absolute Advantage Absolute Advantage Absolute Advantage and Comparative Advantage Absolute Advantage Advantage Absolute Advantage Absolute Advantage Absolute Advantage Absolute Advantage Absolute Advantage Absolute Advantage Abso				
What Goods and Services Will Be Produced? How Will the Goods and Services Be Produced? Who Will Receive the Goods and Services Produced? Uncertally Planned Economies versus Market Economies 10 The Modern "Mixed" Economy 11 Efficiency and Equity 12 Comparative Advantage and Trade 48 Absolute Advantage versus Comparative Advantage Comparative Advantage and Gomparative Advantage Absolute Advantage and Comparative Absolute Advantage and Comparative Advantage Advantage Advantage Solved Problem 2.2: Comparative Advantage and the Gains from Trade Advantage Advantage Advantage Advantage Solved Problem 2.2: Comparative Advantage and the Gains from Trade Making the Connection: Comparative Advantage Advant				42
How Will the Goods and Services Be Produced? 10 Who Will Receive the Goods and Services Produced? 10 Centrally Planned Economies versus 2.2 Comparative Advantage and Trade 48 Market Economies 10 Specialization and Gains from Trade 48 Absolute Advantage versus Comparative Advantage Efficiency and Equity 12 Comparative Advantage and the Gains from Trade 51 Absolute Advantage and Comparative Advantage and Normative Analysis 14 Absolute Advantage and Comparative Advantage and Normative Analysis 14 Absolute Advantage and Comparative Advantage 31 Advantage 32 Solved Problem 2.2: Comparative Advantage 32 Advantage 33 Advantage 34 Advantage 34 Advantage 35 Advantage 36 Advantage 36 Advantage 37 Advantage 37 Advantage 38 Advantage 38 Advantage 39				
Who Will Receive the Goods and Services Produced? Centrally Planned Economies versus Market Economies The Modern "Mixed" Economy Efficiency and Equity 12 Comparative Advantage and Trade 48 Absolute Advantage versus Comparative Advantage Comparative Advantage and the Gains from Trade 1.3 Economic Models The Role of Assumptions in Economic Models The Role of Assumptions in Economic Models Torning and Testing Hypotheses in Economic Models Tophythese Port Poblem 2.2: Comparative Advantage Torning and the Gains from Trade Tophythese Good Problem 2.2: Comparative Advantage The Graphs of Income The Circular Flow of Income The Gricular Flow of Income The Gains from Free Markets The Market System Making the Con				
Centrally Planned Economies versus Market Economies The Modern "Mixed" Economy I1 Absolute Advantage and Trade Absolute Advantage versus Comparative Advantage Absolute Advantage versus Comparative Advantage I2 Comparative Advantage and the Gains from Trade I3 Economic Models The Role of Assumptions in Economic Models Forming and Testing Hypotheses in Economic Models Forming and Testing Hypotheses in Economic Models Positive and Normative Analysis Pon't Let This Happen to You Don't Confuse Positive Analysis with Normative Analysis Economics as a Social Science Positive Analysis with Normative Analysis Economics as a Social Science Positive Analysis with Normative Analysis Economics as a Social Science Positive Analysis with Normative Analysis Economics as a Social Science Positive Analysis with Normative Analysis Economics as a Social Science Positive Analysis with Normative Analysis Economics as a Social Science Positive Analysis with Normative Analysis Economics as a Social Science Positive Analysis with Normative Analysis Economics as a Social Science Positive Analysis with Normative Analysis Economics as a Social Science Positive Analysis with Normative Analysis Economics as a Social Science Positive Analysis with Normative Analysis Making the Connection: Comparative Advantage and the Gains from Trade Making the Connection: Comparative Advantage And the Gains from Trade Agradyantage Adva				46
Market Économies The Modern "Mixed" Economy 11 Absolute Advantage versus Comparative Advantage Efficiency and Equity 12 Comparative Advantage and the Gains from Trade 13 Economic Models 13 Commic Models 14 Don't Let This Happen to You Don't Confuse Forming and Testing Hypotheses in Economic Models 13 Absolute Advantage and Comparative Forming and Testing Hypotheses in Economic Models 13 Absolute Advantage and Comparative 14 Advantage 15 Advantage 16 Advantage 17 Advantage 18 Solved Problem 2.2: Comparative Advantage 18 and the Gains from Trade 19 Advantage 19 Advantage 10 Advantage 10 Advantage 11 Advantage 12 Comparative Advantage 13 Advantage 14 Advantage 15 Advantage 16 Advantage 17 Advantage 18 Advantage 19 Advantage 19 Advantage 19 Advantage 10 Advantage 10 Advantage 11 Advantage 12 Comparative Advantage 13 Advantage 14 Advantage 15 Advantage 16 Advantage 17 Advantage 18 Advantage 19 Advantage 19 Advantage 19 Advantage 10 Advantage 10 Advantage 11 Advantage 12 Advantage 13 Advantage 14 Advantage 15 Advantage 16 Advantage 17 Advantage 18 Advantage 18 Advantage 19 Advantage 19 Advantage 10 Advantage 10 Advantage 11 Advantage 12 Comparative Advantage 12 Advantage 13 Advantage 14 Advantage 15 Advantage 16 Advantage 16 Advantage 17 Advantage 18 Advantage 18 Advantage 18 Advantage 19 Advantage 10 Advantage 11 Advantage 11 Advantage 12 Comparative Advantage 12 Advantage 13 Advantage 14 Advantage 15 Advantage 16 Advantage 16 Advantage 17 Advantage 18 Ad		d? 10		
The Modern "Mixed" Economy Efficiency and Equity 12 Comparative Advantage versus Comparative Advantage 13 Economic Models 12 Don't Let This Happen to You Don't Confuse The Role of Assumptions in Economic Models 13 Absolute Advantage and the Gains from Trade 13 Economic Models 14 Absolute Advantage and Comparative 15 Advantage Positive Analysis with Normative Analysis 15 Economics as a Social Science 15 Making the Connection: Should Medical School Be Free? 16 A Microeconomics and Macroeconomics 17 The Gains from Free Markets School Be Free? 16 The Circular Flow of Income 17 An Inside Look: Smart Medical Devices—Right Before Your Very Eyes 20 Make an iPad? Key Terms, Summary, Review Questions, Problems and Applications 4 An Inside Connection: An Elementary Case of Copyright Conclusion 4 An Inside Look: You're Going to Need a MUCH Conclusion 5 Appendix: Using Graphs and Formulas 20 Comparative Advantage and the Gains from Trade 5 Absolute Advantage and Comparative Advantage 6 Absolute Advantage and the Gains from Trade 5 Advantage 8 Absolute Advantage and the Gains from Trade 5 Advantage 8 Absolute Advantage and Comparative Advantage 8 Advantage 8 Advantage 8 Advantage 8 Advantage 8 Advantage 8 Absolute Advantage and Comparative Advantage 8				
Efficiency and Equity 12 Comparative Advantage and the Gains from Trade 1.3 Economic Models 12 Don't Let This Happen to You Don't Confuse The Role of Assumptions in Economic Models 13 Absolute Advantage and Comparative Advantage and Testing Hypotheses in Economic Models 13 Advantage 35 Advantage 36 Advantage 37 Advantage 37 Advantage 38 Advantage 39 Advantage 39 Advantage 39 Advantage 39 Advantage 39 Advantage 39 Advantage 30 Advantage 31 Advantage 31 Advantage 31 Advantage 32 Advantage 31 Advantage 32 Advantage 31 Advantage 32 Adva				
1.3 Economic Models The Role of Assumptions in Economic Models Forming and Testing Hypotheses in Economic Models Positive and Normative Analysis Positive Analysis vith Normative Analysis Feconomics as a Social Science Making the Connection: Should Medical School Be Free? School Be Free	•			
The Role of Assumptions in Economic Models Forming and Testing Hypotheses in Economic Models Positive and Normative Analysis Positive Analysis Advantage Advantage Solved Problem 2.2: Comparative Advantage and the Gains from Trade Positive Comparative Advantage Positive Analysis Advantage Advantage Solved Problem 2.2: Comparative Advantage and the Gains from Trade Posportunity Cost, and Housework Posportunity				51
Forming and Testing Hypotheses in Economic Models 13 Positive and Normative Analysis 14 Don't Let This Happen to You Don't Confuse Positive Analysis with Normative Analysis 15 Economics as a Social Science 15 Making the Connection: Should Medical School Be Free? 16 A Microeconomics and Macroeconomics 17 Let Microeconomics and Macroeconomics 17 The Gains from Free Markets 56 LA Microeconomic Terms 17 The Market Mechanism 56 Conclusion 19 An Inside Look: Smart Medical Devices—Right Before Your Very Eyes 20 *Chapter Summary and Problems 22 Key Terms, Summary, Review Questions, Problems and Applications Key Terms, Summary, Review Questions, Problems and Applications Graphs of One Variable 29 Conclusion An Inside Look: You're Going to Need a MUCH				
Positive and Normative Analysis Don't Let This Happen to You Don't Confuse Positive Analysis with Normative Analysis Economics as a Social Science Making the Connection: Should Medical School Be Free? 16 1.4 Microeconomics and Macroeconomics 17 1.5 A Preview of Important Economic Terms 17 Conclusion An Inside Look: Smart Medical Devices—Right Before Your Very Eyes 20 **Chapter Summary and Problems Key Terms, Summary, Review Questions, Problems and Applications Key Terms, Summary, Review Questions, Problems and Applications Graphs of One Variable Graphs of Two Variables 15 Solved Problem 2.2: Comparative Advantage and the Gains from Trade 52 Making the Connection: Comparative Advantage and the Gains from Trade 52 Making the Connection: Comparative Advantage and the Gains from Trade 52 Making the Connection: Comparative Advantage and the Gains from Trade 52 Making the Connection: Comparative Advantage and the Gains from Trade 52 Making the Connection: Comparative Advantage and the Gains from Trade 52 Making the Connection: Comparative Advantage 53 Making the Connection: Advantage 53 Makeng the Connection: A Story of Income 54 Making the Connection: A Story of the Market System in Action: How Do You Make an iPad? 55 The Role of the Entrepreneur in the Market System 56 Making the Connection: An Elementary Case of Copyright 61 Conclusion 63 Conclusion 64 An Inside Look: You're Going to Need a MUCH	•			
Don't Let This Happen to YouDon't Confuseand the Gains from Trade52Positive Analysis with Normative Analysis15Making the Connection: Comparative Advantage,Economics as a Social Science15Opportunity Cost, and Housework53Making the Connection: Should Medical School Be Free?2.3 The Market System541.4 Microeconomics and Macroeconomics17The Circular Flow of Income551.5 A Preview of Important Economic Terms17The Market Mechanism56Conclusion19Making the Connection: A Story of theAn Inside Look: Smart Medical Devices—Right Before Your Very EyesMake an iPad?57*Chapter Summary and Problems20Make an iPad?57Key Terms, Summary, Review Questions, Problems and ApplicationsThe Role of the Entrepreneur in the Market System58Making the Connection: An Elementary Case ofCopyright61CorpyrightConclusion63Graphs of One Variable28Conclusion63Graphs of Two Variables29An Inside Look: You're Going to Need a MUCH				51
Positive Analysis with Normative Analysis Economics as a Social Science Making the Connection: Should Medical School Be Free? 16 17 18 19 19 10 10 10 11 11 12 13 14 15 15 16 16 17 17 18 18 19 19 10 10 10 10 10 10 10 10		14		
Economics as a Social Science Making the Connection: Should Medical School Be Free? 16 The Circular Flow of Income 59 1.4 Microeconomics and Macroeconomics 17 The Gains from Free Markets 56 1.5 A Preview of Important Economic Terms 17 The Market Mechanism 56 Conclusion 19 Making the Connection: A Story of the Market System in Action: How Do You Make an iPad? *Chapter Summary and Problems Key Terms, Summary, Review Questions, Problems and Applications Key Terms, Summary, Review Questions, Problems and Applications Appendix: Using Graphs and Formulas Graphs of One Variable Graphs of Two Variables 15 Opportunity Cost, and Housework 2.3 The Market System The Circular Flow of Income 59 Making the Connection: A Story of the Making the Connection: How Do You Make an iPad? 57 The Role of the Entrepreneur in the Market System Making the Connection: An Elementary Case of Copyright Graphs of One Variable Conclusion An Inside Look: You're Going to Need a MUCH				52
Making the Connection:Should Medical School Be Free?2.3 The Market System54School Be Free?16The Circular Flow of Income551.4 Microeconomics and Macroeconomics17The Gains from Free Markets561.5 A Preview of Important Economic Terms17The Market Mechanism56Conclusion19Making the Connection:A Story of theAn Inside Look:Smart Medical Devices—Right Before Your Very Eyes20Make an iPad?57*Chapter Summary and Problems22The Role of the Entrepreneur in the Market System59Key Terms, Summary, Review Questions, Problems and ApplicationsThe Legal Basis of a Successful Market System59Making the Connection:An Elementary Case ofCopyright61Graphs of One Variable28Conclusion63Graphs of Two Variables29An Inside Look:You're Going to Need a MUCH				
School Be Free? 1.4 Microeconomics and Macroeconomics 1.5 A Preview of Important Economic Terms 1.5 A Preview of Important Economic Terms 1.6 The Gains from Free Markets 1.7 The Gains from Free Markets 1.8 The Market Mechanism 1.9 Making the Connection: A Story of the 1.0 Market System in Action: How Do You 1.0 Make an iPad? 1.0 Make an iPad? 1.0 Make an iPad? 1.0 Make an iPad? 1.1 Market System in Action: How Do You 1.1 Make an iPad? 1.2 Make an iPad? 1.3 The Role of the Entrepreneur in the Market System 1.5 Making the Connection: An Elementary Case of 1.5 A Preview Questions, Problems and Applications 1.5 A Preview of Important Economic Terms 1.7 The Market Mechanism 1.8 Making the Connection: A Story of the 1.9 Making the Connection: An Elementary Case of 1.9 Making the Connection: An Elementary Case of 1.9 Conclusion 1.0 Making the Connection: An Elementary Case of 1.0 Conclusion 1.0 Making the Connection: An Elementary Case of 1.0 Conclusion 1.0 Making the Connection: An Elementary Case of 1.0 Conclusion 1.0 Making the Connection: An Elementary Case of 1.0 Conclusion 1.0 Making the Connection: An Elementary Case of 1.0 Conclusion 1.0 Making the Connection: An Elementary Case of 1.0 Conclusion 1.0 Making the Connection: An Elementary Case of 1.0 Conclusion 1.0 Making the Connection: An Elementary Case of 1.0 Conclusion 1.0 Making the Connection: An Elementary Case of 1.0 Conclusion 1.0 Making the Connection: An Elementary Case of 1.0 Conclusion 1.0 Making the Connection: An Elementary Case of 1.0 Conclusion 1.0 Making the Connection: An Elementary Case of 1.0 Conclusion 1.0 Concl		15	11 /	
1.4 Microeconomics and Macroeconomics17The Gains from Free Markets561.5 A Preview of Important Economic Terms17The Market Mechanism56Conclusion19Making the Connection: A Story of theAn Inside Look: Smart Medical Devices—Right Before Your Very Eyes20Make an iPad?57*Chapter Summary and Problems22The Role of the Entrepreneur in the Market System59Key Terms, Summary, Review Questions, Problems and ApplicationsThe Legal Basis of a Successful Market System59Making the Connection: An Elementary Case ofCopyright61Graphs of One Variable28Conclusion63Graphs of Two Variables29An Inside Look: You're Going to Need a MUCH			the control of the co	
1.5 A Preview of Important Economic Terms 17 The Market Mechanism 18 Making the Connection: A Story of the 19 Making the Connection: A Story of the 20 Make an iPad? 21 The Role of the Entrepreneur in the Market System 22 The Role of the Entrepreneur in the Market System 23 The Legal Basis of a Successful Market System 24 Making the Connection: An Elementary Case of 25 Copyright 26 Conclusion 27 Copyright 28 Conclusion 28 An Inside Look: You're Going to Need a MUCH				
Conclusion An Inside Look: Smart Medical Devices—Right Before Your Very Eyes 20 **Chapter Summary and Problems Key Terms, Summary, Review Questions, Problems and Applications Waking the Connection: A Story of the Market System in Action: How Do You Make an iPad? The Role of the Entrepreneur in the Market System The Legal Basis of a Successful Market System Making the Connection: An Elementary Case of Copyright Graphs of One Variable Graphs of Two Variables 27 Conclusion 63 An Inside Look: You're Going to Need a MUCH				
An Inside Look: Smart Medical Devices—Right Before Your Very Eyes 20 Make an iPad? *Chapter Summary and Problems Key Terms, Summary, Review Questions, Problems and Applications Making the Connection: An Elementary Case of Copyright Graphs of One Variable Graphs of Two Variables An Inside Look: You're Going to Need a MUCH Market System in Action: How Do You Make an iPad? The Role of the Entrepreneur in the Market System Making the Connection: An Elementary Case of Copyright Conclusion 63 An Inside Look: You're Going to Need a MUCH	<u>.</u>			56
Before Your Very Eyes 20 Make an iPad? 57 *Chapter Summary and Problems 22 The Role of the Entrepreneur in the Market System 59 Key Terms, Summary, Review Questions, Problems and Applications The Legal Basis of a Successful Market System Making the Connection: An Elementary Case of Copyright 61 Graphs of One Variable 28 Conclusion 63 Graphs of Two Variables 29 An Inside Look: You're Going to Need a MUCH		19	•	
*Chapter Summary and Problems Key Terms, Summary, Review Questions, Problems and Applications The Role of the Entrepreneur in the Market System The Legal Basis of a Successful Market System Making the Connection: An Elementary Case of Copyright Graphs of One Variable Graphs of Two Variables The Role of the Entrepreneur in the Market System The Legal Basis of a Successful Market System Copyright Conclusion An Inside Look: You're Going to Need a MUCH				
The Legal Basis of a Successful Market System Making the Connection: An Elementary Case of Graphs of One Variable Graphs of Two Variables The Legal Basis of a Successful Market System Making the Connection: An Elementary Case of Copyright Conclusion 63 An Inside Look: You're Going to Need a MUCH				
Making the Connection: An Elementary Case of Appendix: Using Graphs and Formulas Graphs of One Variable Graphs of Two Variables Making the Connection: An Elementary Case of Copyright 61 Conclusion 63 An Inside Look: You're Going to Need a MUCH	*Chapter Summary and Problems	22		
Graphs of One Variable 28 Conclusion 63 Graphs of Two Variables 29 An Inside Look: You're Going to Need a MUCH	Key Terms, Summary, Review Questions, Problems and Appl	ications	,	59
Graphs of One Variable 28 Conclusion 63 Graphs of Two Variables 29 An Inside Look: You're Going to Need a MUCH	Appendix: Using Graphs and Formulas	27		61
Graphs of Two Variables 29 An Inside Look: You're Going to Need a MUCH		28	Conclusion	6 3
		29	· · · · · · · · · · · · · · · · · · ·	
	Slopes of Lines	30	Bigger Charging Station	64

 $^{{\}rm *These\ end-of-chapter\ resource\ materials\ repeat\ in\ all\ chapters.\ Select\ chapters\ also\ include\ Real-Time\ Data\ Exercises.}$

CHAPTER 3: Where Prices Come From: The		Producer Surplus	113
Interaction of Demand and Supply	72	What Consumer Surplus and Producer	
	72	Surplus Measure	114
How Smart Is Your Watch?	73	4.2 The Efficiency of Competitive Markets	115
3.1 The Demand Side of the Market	7 4	Marginal Benefit Equals Marginal Cost in	
Demand Schedules and Demand Curves	74 75	Competitive Equilibrium	115
The Law of Demand	75 75	Economic Surplus	116
What Explains the Law of Demand?	75	Deadweight Loss	116
Holding Everything Else Constant: The Ceteris	7.0	Economic Surplus and Economic Efficiency	117
Paribus Condition Variables That Shift Market Demand	76 76	4.3 Government Intervention in the Market: Price	
	70	Floors and Price Ceilings	117
Making the Connection: Are Smartwatches Substitutes for Smartphones?	77	Price Floors: Government Policy in	
Making the Connection: Tough Times for	//	Agricultural Markets	118
Big Macs and Golf	78	Making the Connection: Price Floors in Labor	
A Change in Demand versus a Change in Quantity	/ 0	Markets: The Debate over Minimum	
Demanded	81	Wage Policy	119
Making the Connection: Forecasting the	01	Price Ceilings: Government Rent Control Policy in	
Demand for iPhones	81	Housing Markets	120
3.2 The Supply Side of the Market	82	Don't Let This Happen to You Don't Confuse	
Supply Schedules and Supply Curves	83	"Scarcity" with "Shortage"	122
The Law of Supply	83	Black Markets and Peer-to-Peer Sites	122
Variables That Shift Market Supply	83	Solved Problem 4.3: What's the Economic Effect	
A Change in Supply versus a Change in Quantity	0)	of a Black Market in Renting Apartments?	122
Supplied	86	The Results of Government Price Controls:	
3.3 Market Equilibrium: Putting Demand	80	Winners, Losers, and Inefficiency	124
and Supply Together	86	Making the Connection: Why Is Uber Such a	
How Markets Eliminate Surpluses and Shortages	87	Valuable Company?	124
Demand and Supply Both Count	88	Positive and Normative Analysis of Price	
Solved Problem 3.3: Demand and Supply	00	Ceilings and Price Floors	125
Both Count: A Tale of Two Letters	88	4.4 The Economic Effect of Taxes	125
3.4 The Effect of Demand and Supply Shifts	88	The Effect of Taxes on Economic Efficiency	125
on Equilibrium	90	Tax Incidence: Who Actually Pays a Tax?	126
The Effect of Shifts in Supply on Equilibrium	90	Solved Problem 4.4: When Do Consumers	
The Effect of Shifts in Demand on Equilibrium	90	Pay All of a Sales Tax Increase?	127
The Effect of Shifts in Demand and Supply over Time	90	Making the Connection: Is the Burden of the	
Making the Connection: Demand and Supply	70	Social Security Tax Really Shared Equally	
Trashes Plastic Recycling	92	between Workers and Firms?	129
Solved Problem 3.4: Can We Predict Changes	12	Conclusion	131
in the Price and Quantity of Beef?	94	An Inside Look at Policy: Airbnb Customers to	
Shifts in a Curve versus Movements along a Curve	96	Pay Hotel Taxes	132
Don't Let This Happen to You Remember:	70		
A Change in a Good's Price Does Not Cause		Appendix: Quantitative Demand and Supply	1 41
the Demand or Supply Curve to Shift	96	Analysis	141
Conclusion	97	Demand and Supply Equations	141
An Inside Look: Apple Watch Inspires	,	Calculating Consumer Surplus and Producer Surplus	142
Development of Complementary Products	98		
20, or of compressions, 110 duese	, 0	PART 2: Markets in Action: Policy and	
		Applications	
CHAPTER 4: Economic Efficiency,		Applications	
Government Price Setting, and Taxes	108		
The Sharing Economy, Phone Apps, and		CHAPTER 5: Externalities, Environmental	
Rent Control	109	Policy, and Public Goods	146
4.1 Consumer Surplus and Producer Surplus	110	Can Economic Policy Help Protect the	
Consumer Surplus Consumer Surplus	110	Environment?	147
Making the Connection: The Consumer Surplus	110	5.1 Externalities and Economic Efficiency	148
from Broadband Internet Service	112	The Effect of Externalities	148
		211000 01 2110011101100	- 10

Externalities and Market Failure	150	Don't Let This Happen to You Don't Confuse	
What Causes Externalities?	151	Inelastic with Perfectly Inelastic	189
5.2 Private Solutions to Externalities: The		6.2 The Determinants of the Price	
Coase Theorem	151	Elasticity of Demand	191
The Economically Efficient Level of Pollution		Availability of Close Substitutes	191
Reduction	152	Passage of Time	191
Making the Connection: The Clean Air Act:		Luxuries versus Necessities	191
How a Government Policy Reduced Infant		Definition of the Market	191
Mortality	152	Share of a Good in a Consumer's Budget	192
The Basis for Private Solutions to Externalities	154	Some Estimated Price Elasticities of Demand	192
Don't Let This Happen to You Remember That		6.3 The Relationship between Price Elasticity of	
It's the Net Benefit That Counts	155	Demand and Total Revenue	193
Do Property Rights Matter?	156	Elasticity and Revenue with a Linear Demand Curve	194
The Problem of Transactions Costs	156	Solved Problem 6.3: Price and Revenue Don't	
The Coase Theorem	156	Always Move in the Same Direction	195
Making the Connection: How Can You Defend		Making the Connection: Why Does Amazon	
Your Knees on a Plane Flight?	157	Care about Price Elasticity?	196
5.3 Government Policies to Deal with Externalities	158	6.4 Other Demand Elasticities	197
Imposing a Tax When There Is a Negative Externality	158	Cross-Price Elasticity of Demand	197
Providing a Subsidy When There Is a Positive		Income Elasticity of Demand	198
Externality	159	Making the Connection: Price Elasticity,	
Making the Connection: Should the Government		Cross-Price Elasticity, and Income Elasticity	
Tax Cigarettes and Soda?	159	in the Market for Alcoholic Beverages	199
Solved Problem 5.3: Dealing with the		6.5 Using Elasticity to Analyze the	
Externalities of Car Driving	161	Disappearing Family Farm	200
Command-and-Control versus Market-Based		Solved Problem 6.5: Using Price Elasticity to	
Approaches	163	Analyze a Policy of Taxing Gasoline	201
The End of the Sulfur Dioxide Cap-and-Trade System	163	6.6 The Price Elasticity of Supply	
Are Tradable Emission Allowances Licenses to		and Its Measurement	202
Pollute?	164	Measuring the Price Elasticity of Supply	202
Making the Connection: Can a Carbon Tax		Determinants of the Price Elasticity of Supply	203
Reduce Global Warming?	164	Making the Connection: Why Are Oil Prices So	
5.4 Four Categories of Goods	165	Unstable?	203
The Demand for a Public Good	166	Polar Cases of Perfectly Elastic and Perfectly	
The Optimal Quantity of a Public Good	168	Inelastic Supply	204
Solved Problem 5.4: Determining the Optimal		Using Price Elasticity of Supply to Predict Changes	
Level of Public Goods	169	in Price	206
Common Resources	171	Conclusion	207
Conclusion	173		
		CHAPTER 7: The Economics of Health Care	216
CHAPTER 6: Elasticity: The Responsiveness			
of Demand and Supply	182	How Much Will You Pay for Health Insurance?	217
	102	7.1 The Improving Health of People in the	
Do People Respond to Changes		United States	218
in the Price of Gasoline?	183	Changes over Time in U.S. Health	219
6.1 The Price Elasticity of Demand and		Reasons for Long-Run Improvements in U.S. Health	219
Its Measurement	184	7.2 Health Care around the World	220
Measuring the Price Elasticity of Demand	184	The U.S. Health Care System	220
Elastic Demand and Inelastic Demand	185	Making the Connection: The Increasing	
An Example of Computing Price Elasticities	185	Importance of Health Care in the U.S. Economy	222
The Midpoint Formula	186	The Health Care Systems of Canada, Japan,	
Solved Problem 6.1: Calculating the Price		and the United Kingdom	223
Elasticity of Demand	187	Comparing Health Care Outcomes around	
When Demand Curves Intersect,		the World	224
the Flatter Curve Is More Elastic	188	7.3 Information Problems and Externalities	
Polar Cases of Perfectly Elastic and Perfectly		in the Market for Health Care	226
Inelastic Demand	189	Adverse Selection and the Market for "Lemons"	226

Asymmetric Information in the Market for Health Insurance	227	Did Principal–Agent Problems Help Cause the 2007–2009 Financial Crisis?	267
Don't Let This Happen to You Don't Confuse	221	Solved Problem 8.4: Will Dodd-Frank Improve	207
Adverse Selection with Moral Hazard	228	Corporate Governance?	268
Externalities in the Market for Health Care	229	Conclusion	269
Should the Government Run the Health		Conclusion	_0,
Care System?	231	Appendix: Tools to Analyze Firms' Financial	
7.4 The Debate over Health Care Policy	271	Information	275
in the United States	232	Using Present Value to Make Investment Decisions	275
The Rising Cost of Health Care	232	Solved Problem 8A.1: How to Receive Your	
Making the Connection: Are U.S. Firms		Contest Winnings	277
Handicapped by Paying for Their Employees'		Using Present Value to Calculate Bond Prices	277
Health Insurance?	234	Using Present Value to Calculate Stock Prices	278
Explaining Increases in Health Care Spending	235	A Simple Formula for Calculating Stock Prices	279
Solved Problem 7.4: Recent Trends in Health Care		Going Deeper into Financial Statements	280
The Continuing Debate over Health Care Policy	239	Analyzing Income Statements	280
Making the Connection: How Much Is That		Analyzing Balance Sheets	281
MRI Scan?	241	7 8	
Conclusion	243	CHAPTER 9: Comparative Advantage	
	2.0	and the Gains from International Trade	284
PART 3: Firms in the Domestic and		President Obama, Nike, and Free Trade	285
International Economies		9.1 The United States in the International Economy	286
		The Importance of Trade to the U.S. Economy	287
CHARTER 9. Firms the Stock Market and		Making the Connection: Would New Balance	
CHAPTER 8: Firms, the Stock Market, and		Be Helped or Hurt by the Trans-Pacific	
Corporate Governance	250	Partnership?	287
Is Twitter the Next Facebook?	251	U.S. International Trade in a World Context	288
8.1 Types of Firms	252	9.2 Comparative Advantage in International Trade	289
Who Is Liable? Limited and Unlimited Liability	252	A Brief Review of Comparative Advantage	289
Corporations Earn the Majority of Revenue and		Comparative Advantage and Absolute Advantage	290
Profits	253	9.3 How Countries Gain from International Trade	291
Making the Connection: Why Are Fewer		Increasing Consumption through Trade	291
Young People Starting Businesses?	254	Solved Problem 9.3: The Gains from Trade	292
The Structure of Corporations and the	_, .	Why Don't We See Complete Specialization?	294
Principal–Agent Problem	255	Does Anyone Lose as a Result of International Trade?	294
8.2 How Firms Raise Funds	256	Don't Let This Happen to You Remember	
Sources of External Funds	256	That Trade Creates Both Winners and Losers	295
Making the Connection: The Rating Game: Is the		Where Does Comparative Advantage Come From?	295
U.S. Treasury Likely to Default on Its Bonds?	257	Comparative Advantage over Time: The Rise and	
Stock and Bond Markets Provide Capital—and		Fall—and Rise—of the U.S. Consumer Electronics	
Information	259	Industry	296
Don't Let This Happen to You When Twitter		9.4 Government Policies That Restrict	
Shares Are Sold, Twitter Doesn't Get the Money	260	International Trade	296
The Fluctuating Stock Market	260	Tariffs	297
Making the Connection: Why Are Many People		Quotas and Voluntary Export Restraints	299
Poor Stock Market Investors?	261	Measuring the Economic Effect of the Sugar Quota	300
Solved Problem 8.2: Why Does Warren Buffett	201	Solved Problem 9.4: Measuring the Economic	
Like Mutual Funds?	262	Effect of a Quota	301
8.3 Using Financial Statements to Evaluate	202	The High Cost of Preserving Jobs with Tariffs	
a Corporation	263	and Quotas	302
The Income Statement	264	Making the Connection: Smoot-Hawley, the	
The Balance Sheet	265	Politics of Tariffs, and the Price of Protecting	
8.4 Corporate Governance Policy and the	20)	a Vanishing Industry	302
Financial Crisis of 2007–2009	265	Gains from Unilateral Elimination of Tariffs	
The Accounting Scandals of the Early 2000s	265	and Quotas	304
The Financial Crisis of 2007–2009	266	Other Barriers to Trade	304
1110 11110110101 011010 01 400/ 400/	200		

9.5 The Arguments over Trade Policies and		The Slope of an Indifference Curve	351
Globalization	305	Can Indifference Curves Ever Cross?	351
Why Do Some People Oppose the World Trade		The Budget Constraint	352
Organization?	305	Choosing the Optimal Consumption of Pizza	
Making the Connection: Protecting Consumer		and Coke	353
Health or Protecting U.S. Firms from		Making the Connection: Dell Determines	
Competition?	307	the Optimal Mix of Products	354
Dumping	308	Deriving the Demand Curve	355
Positive versus Normative Analysis (Once Again)	308	Solved Problem 10A.1: When Does a Price	
Conclusion	309	Change Make a Consumer Better Off?	356
		The Income Effect and the Substitution Effect	
DADT 4. Microscopomic Foundations:		of a Price Change	358
PART 4: Microeconomic Foundations:		How a Change in Income Affects Optimal	
Consumers and Firms		Consumption	359
		The Slope of the Indifference Curve, the Slope	
CHAPTER 10: Consumer Choice and		of the Budget Line, and the Rule of Equal	
Behavioral Economics	318	Marginal Utility per Dollar Spent	359
		The Rule of Equal Marginal Utility per Dollar	
J.C. Penney Customers Didn't Buy into	210	Spent Revisited	360
"Everyday Low Prices"	319		
10.1 Utility and Consumer Decision Making	320	CHAPTER 11: Technology,	
An Overview of the Economic Model of	220	Production, and Costs	364
Consumer Behavior	320	write a success to the success of th	
Utility	320	Will the Cost of MOOCs Revolutionize	265
The Principle of Diminishing Marginal Utility	321	Higher Education?	365
The Rule of Equal Marginal Utility per Dollar Spent	321	11.1 Technology: An Economic Definition	366
Solved Problem 10.1: Finding the Optimal	224	Making the Connection: UPS Uses Technology	2//
Level of Consumption	324	to Deal with a Surge in Holiday Packages	366
What if the Rule of Equal Marginal Utility	225	11.2 The Short Run and the Long Run in Economics	367
per Dollar Does Not Hold?	325	The Difference between Fixed Costs and	277
Don't Let This Happen to You Equalize Marginal	227	Variable Costs	367
Utilities per Dollar	326	Making the Connection: Fixed Costs in the	2/0
The Income Effect and Substitution Effect of a Price	227	Publishing Industry	368
Change	327	Implicit Costs versus Explicit Costs	368
10.2 Where Demand Curves Come From	328	The Production Function	369
Making the Connection: Are There Any Upward-	220	A First Look at the Relationship between	270
Sloping Demand Curves in the Real World?	330	Production and Cost	370
10.3 Social Influences on Decision Making	331	11.3 The Marginal Product of Labor and	271
The Effects of Celebrity Endorsements	331	the Average Product of Labor	371
Network Externalities	332	The Law of Diminishing Returns	371
Does Fairness Matter?	333	Graphing Production	372
Making the Connection: Is Uber Price Gouging?	336	Making the Connection: Adam Smith's Famous	
10.4 Behavioral Economics: Do People Make	227	Account of the Division of Labor in a	272
Their Choices Rationally?	337	Pin Factory	373
Pitfalls in Decision Making	337	The Relationship between Marginal Product	272
Making the Connection: A Blogger Who		and Average Product	373
Understands the Importance of Ignoring	220	An Example of Marginal and Average Values:	274
Sunk Costs	339	College Grades	374
The Behavioral Economics of Shopping	340	11.4 The Relationship between Short-Run	275
Making the Connection: J.C. Penney Meets	2.41	Production and Short-Run Cost	375
Behavioral Economics	341	Marginal Cost	375
Conclusion	343	Why Are the Marginal and Average Cost	275
Annualis II Ising Indifference Commence		Curves U Shaped?	375
Appendix: Using Indifference Curves and	250	Solved Problem 11.4: Calculating Marginal	277
Budget Lines to Understand Consumer Behavior Consumer Preferences	350 350	Cost and Average Cost	377 279
	350 350	11.5 Graphing Cost Curves	378
Indifference Curves	350	11.6 Costs in the Long Run	380

Economies of Scale	380	Solved Problem 12.3: Determining	
Long-Run Average Cost Curves for Automobile		Profit-Maximizing Price and Quantity	416
Factories	381	Don't Let This Happen to You Remember That	
Solved Problem 11.6: Using Long-Run Average		Firms Maximize Their Total Profit, Not Their	
Cost Curves to Understand Business Strategy	381	Profit per Unit	418
Making the Connection: The Colossal River Rouge	:	Illustrating When a Firm Is Breaking Even or	
Diseconomies of Scale at Ford Motor Company	383	Operating at a Loss	418
Don't Let This Happen to You Don't Confuse		Making the Connection: Losing Money in the	
Diminishing Returns with Diseconomies		Solar Panel Industry	419
of Scale	384	12.4 Deciding Whether to Produce or to Shut	
Conclusion	385	Down in the Short Run	420
		The Supply Curve of a Firm in the Short Run	421
Appendix: Using Isoquants and Isocost Lines		Solved Problem 12.4: When to Shut Down an	
to Understand Production and Cost	393	Oil Well	422
Isoquants	393	The Market Supply Curve in a Perfectly	
An Isoquant Graph	393	Competitive Industry	423
The Slope of an Isoquant	394	12.5 "If Everyone Can Do It, You Can't Make	
Isocost Lines	394	Money at It": The Entry and Exit of Firms	
Graphing the Isocost Line	394	in the Long Run	42 3
The Slope and Position of the Isocost Line	394	Economic Profit and the Entry or Exit Decision	424
Choosing the Cost-Minimizing Combination		Long-Run Equilibrium in a Perfectly Competitive	
of Capital and Labor	396	Market	427
Different Input Price Ratios Lead to Different		The Long-Run Supply Curve in a Perfectly	
Input Choices	396	Competitive Market	427
Solved Problem 11A.1: Firms Responding to		Making the Connection: In the Apple Apps Store,	
Differences in Input Price Ratios	397	Easy Entry Makes the Long Run Pretty Short	429
Another Look at Cost Minimization	398	Increasing-Cost and Decreasing-Cost Industries	429
Solved Problem 11A.2: Determining the		12.6 Perfect Competition and Efficiency	430
Optimal Combination of Inputs	399	Productive Efficiency	430
Making the Connection: Do National Football		Solved Problem 12.6: How Productive Efficiency	
League Teams Behave Efficiently?	400	Benefits Consumers	430
The Expansion Path	401	Allocative Efficiency	432
		Conclusion	433
PART 5: Market Structure and Firm			
		CHAPTER 13: Monopolistic Competition: The	
Strategy		Competitive Model in a More Realistic Setting	442
OHADTED 10. Firmer in Donforeth		Is Chipotle the New McDonald's?	443
CHAPTER 12: Firms in Perfectly		13.1 Demand and Marginal Revenue for a Firm	
Competitive Markets	406	in a Monopolistically Competitive Market	444
Are Cage-Free Eggs the Road to Riches?	40 7	The Demand Curve for a Monopolistically	
12.1 Perfectly Competitive Markets	409	Competitive Firm	444
A Perfectly Competitive Firm Cannot Affect	.07	Marginal Revenue for a Firm with a	• • •
the Market Price	409	Downward-Sloping Demand Curve	444
The Demand Curve for the Output of a Perfectly	107	13.2 How a Monopolistically Competitive Firm	• • •
Competitive Firm	410	Maximizes Profit in the Short Run	446
Don't Let This Happen to You Don't Confuse the	110	Solved Problem 13.2: Does Minimizing Cost	
Demand Curve for Farmer Parker's Wheat		Maximize Profit at Apple?	448
with the Market Demand Curve for Wheat	410	13.3 What Happens to Profits in the Long Run?	449
12.2 How a Firm Maximizes Profit in a Perfectly	110	How Does the Entry of New Firms Affect the	•••
Competitive Market	411	Profits of Existing Firms?	449
Revenue for a Firm in a Perfectly Competitive Market		Don't Let This Happen to You Don't Confuse	11,
Determining the Profit-Maximizing Level		Zero Economic Profit with Zero Accounting	
of Output	412	Profit	450
12.3 Illustrating Profit or Loss on the Cost		Making the Connection: Is the Trend toward	(
Curve Graph	414	Healthy Eating a Threat to Chipotle's Market	
Showing Profit on a Graph	415	Niche?	452

Is Zero Economic Profit Inevitable in the Long Run?	452	CHAPTER 15: Monopoly and Antitrust Policy	498
Solved Problem 13.3: Buffalo Wild Wings		A Monopoly on Lobster Dinners in Maine?	499
Increases Costs to Increase Demand	453	15.1 Is Any Firm Ever Really a Monopoly?	500
13.4 Comparing Monopolistic Competition		Making the Connection: Is the NCAA	, ,
and Perfect Competition	455	a Monopoly?	500
Excess Capacity under Monopolistic Competition	455	15.2 Where Do Monopolies Come From?	502
Is Monopolistic Competition Inefficient?	456	Government Action Blocks Entry	502
How Consumers Benefit from Monopolistic		Making the Connection: Does Hasbro Have a	,,,,
Competition	456	Monopoly on Monopoly?	503
Making the Connection: Are All Cupcakes		Control of a Key Resource	504
the Same?	456	Making the Connection: Are Diamond Profits	J0 1
13.5 How Marketing Differentiates Products	457	Forever? The De Beers Diamond Monopoly	504
Brand Management	457	Network Externalities	505
Advertising	458	Natural Monopoly	506
Defending a Brand Name	458	15.3 How Does a Monopoly Choose Price	500
13.6 What Makes a Firm Successful?	458	and Output?	507
Making the Connection: Is Being the First Firm		•	507
in the Market a Key to Success?	459	Marginal Revenue Once Again	
Conclusion	461	Profit Maximization for a Monopolist	509
		Solved Problem 15.3: Finding the	
CHAPTER 14: Oligopoly: Firms in Less		Profit-Maximizing Price and Output for a	F10
_	470	Cable Monopoly	510
Competitive Markets	4/0	Don't Let This Happen to You Don't Assume	
Apple, Spotify, and the Music Streaming		That Charging a Higher Price Is Always More	
Revolution	471	Profitable for a Monopolist	511
14.1 Oligopoly and Barriers to Entry	472	15.4 Does Monopoly Reduce Economic	
Barriers to Entry	473	Efficiency?	511
Making the Connection: Hard Times in		Comparing Monopoly and Perfect Competition	511
Atlantic City	475	Measuring the Efficiency Losses from Monopoly	512
14.2 Game Theory and Oligopoly	476	How Large Are the Efficiency Losses Due	
A Duopoly Game: Price Competition between	., .	to Monopoly?	513
Two Firms	476	Market Power and Technological Change	514
Firm Behavior and the Prisoner's Dilemma	478	15.5 Government Policy toward Monopoly	514
Don't Let This Happen to You Don't	1, 0	Antitrust Laws and Antitrust Enforcement	514
Misunderstand Why Each Firm Ends Up		Making the Connection: Did Apple Violate	
Charging a Price of \$9.99	478	the Law in Pricing e-Books?	515
Solved Problem 14.2: Is Same-Day	17.0	Mergers: The Trade-off between Market Power and	
Delivery a Prisoner's Dilemma for Walmart		Efficiency	517
and Amazon?	478	The Department of Justice and FTC Merger	
Can Firms Escape the Prisoner's Dilemma?	479	Guidelines	518
Making the Connection: Do Airlines Collude on	T / 2	Regulating Natural Monopolies	520
Capacity to Keep Prices High?	481	Solved Problem 15.5: What Should Your College	
Cartels: The Case of OPEC	482	Charge for a MOOC?	521
	484	Conclusion	523
14.3 Sequential Games and Business Strategy	484		
Deterring Entry	484	CHAPTER 16: Pricing Strategy	530
Solved Problem 14.3: Is Deterring Entry	106		F21
Always a Good Idea?	486	Walt Disney Discovers the Magic of Big Data	531
Bargaining	486	16.1 Pricing Strategy, the Law of One Price,	=
14.4 The Five Competitive Forces Model	488	and Arbitrage	532
Competition from Existing Firms	488	Arbitrage	532
The Threat from Potential Entrants	488	Solved Problem 16.1: Is Arbitrage Just a	
Competition from Substitute Goods or Services	489	Rip-off?	533
The Bargaining Power of Buyers	489	Why Don't All Firms Charge the Same Price?	533
The Bargaining Power of Suppliers	489	16.2 Price Discrimination: Charging Different	
Making the Connection: Can We Predict	400	Prices for the Same Product	534
Which Firms Will Continue to Be Successful?	489	The Requirements for Successful Price	_
Conclusion	491	Discrimination	534

Don't Let This Happen to You Don't Confuse		Solved Problem 17.4: Is Passing "Comparable	
Price Discrimination with Other Types of		Worth" Legislation a Good Way to Close	
Discrimination	535	the Gap between Men's and Women's Pay?	574
An Example of Price Discrimination	535	Making the Connection: Does Greg Have an	
Solved Problem 16.2: How Apple Uses Price		Easier Time Finding a Job Than Jamal?	576
Discrimination to Increase Profits	536	Labor Unions	578
Airlines: The Kings of Price Discrimination	537	17.5 Personnel Economics	579
Making the Connection: Why Is the Price of a		Should Workers' Pay Depend on How Much	
J.Crew Jacket So Much Lower at an Outlet Mall?	539	They Work or on How Much They Produce?	579
Perfect Price Discrimination	539	Making the Connection: A Better Way to Sell	
Price Discrimination across Time	541	Contact Lenses	580
Can Price Discrimination Be Illegal?	541	Other Considerations in Setting Compensation	
Making the Connection: The Internet Leaves		Systems	581
You Open to Price Discrimination	542	17.6 The Markets for Capital and Natural Resources	
16.3 Other Pricing Strategies	543	The Market for Capital	582
Odd Pricing: Why Is the Price \$2.99 Instead of \$3.00?		The Market for Natural Resources	583
Why Do McDonald's and Other Firms Use Cost-Plus	717	Monopsony	584
Pricing?	544	The Marginal Productivity Theory of Income	70
Making the Connection: Cost-Plus Pricing in the	711	Distribution	584
Publishing Industry	544	Conclusion	585
How Can Using Two-Part Tariffs Increase a Firm's	JTT	Conclusion	76,
Profits?	546		
Conclusion	5 49	CHAPTER 18: Public Choice, Taxes, and	
Conclusion	JTJ	the Distribution of Income	594
		Should the Government Use the Tax System	
PART 6: Labor Markets, Public Choice,		to Reduce Inequality?	595
and the Distribution of Income		18.1 Public Choice	596
		How Do We Know the Public Interest? Models	
OLIA DTED 17. The Marrisote for Leiberg and		of Voting	596
CHAPTER 17: The Markets for Labor and		Government Failure?	598
Other Factors of Production	556	Is Government Regulation Necessary?	600
Rio Tinto Mines with Robots	557	18.2 The Tax System	600
17.1 The Demand for Labor	558	An Overview of the U.S. Tax System	601
The Marginal Revenue Product of Labor	558	Progressive and Regressive Taxes	602
Solved Problem 17.1: Hiring Decisions by a	,,,	Making the Connection: Which Groups Pay	001
Firm That Is a Price Maker	560	the Most in Federal Taxes?	603
The Market Demand Curve for Labor	561	Marginal and Average Income Tax Rates	604
Factors That Shift the Market Demand Curve for Labor		The Corporate Income Tax	604
17.2 The Supply of Labor	562	International Comparison of Corporate	00
The Market Supply Curve of Labor	563	Income Taxes	605
Factors That Shift the Market Supply Curve of Labor	563	Evaluating Taxes	605
17.3 Equilibrium in the Labor Market	564	18.3 Tax Incidence Revisited: The Effect of	00.
-	JU 4		607
The Effect on Equilibrium Wages of a Shift in	E 6 E	Price Elasticity Don't Let This Happen to You Don't Confuse	007
Labor Demand	565		
Making the Connection: Is Investing in a College	F. / F	Who Pays a Tax with Who Bears the Burden	(0)
Education a Good Idea?	565	of the Tax	608
The Effect on Equilibrium Wages of a Shift in Labor		Making the Connection: Do Corporations Really	
Supply	566	Bear the Burden of the Federal Corporate	
Making the Connection: Should You Fear the		Income Tax?	609
Effect of Robots on the Labor Market?	567	Solved Problem 18.3: The Effect of Price	
17.4 Explaining Differences in Wages	569	Elasticity on the Excess Burden of a Tax	610
Don't Let This Happen to You Remember That		18.4 Income Distribution and Poverty	61 1
Prices and Wages Are Determined at the Margin	571	Measuring the Income Distribution and	
Making the Connection: Technology and the		Measuring Poverty	611
Earnings of "Superstars"	571	Showing the Income Distribution with a Lorenz Curve	612
Compensating Differentials	572	Problems in Measuring Poverty and the	
Discrimination	573	Distribution of Income	613

xix

21.1 Long-Run Economic Growth	696	New Growth Theory	742
Making the Connection: The Connection		Joseph Schumpeter and Creative Destruction	743
between Economic Prosperity and Health	698	22.3 Economic Growth in the United States	744
Calculating Growth Rates and the Rule of 70	699	Economic Growth in the United States since 1950	745
What Determines the Rate of Long-Run Growth?	700	Is the United States Headed for a Long Period of	
Solved Problem 21.1: Where Does Productivity		Slow Growth?	745
Come From?	701	22.4 Why Isn't the Whole World Rich?	747
Making the Connection: Can India Sustain Its		Catch-up: Sometimes but Not Always	748
Rapid Growth?	702	Solved Problem 22.4: The Economic Growth	
Potential GDP	703	Model's Prediction of Catch-Up	750
21.2 Saving, Investment, and the Financial System	704	Why Haven't Most Western European Countries,	
An Overview of the Financial System	704	Canada, and Japan Caught Up to the United States?	751
The Macroeconomics of Saving and Investment	706	Why Don't More Low-Income Countries Experience	
The Market for Loanable Funds	707	Rapid Growth?	753
Making the Connection: Ebenezer Scrooge:		Making the Connection: Why Hasn't Mexico	
Accidental Promoter of Economic Growth?	709	Grown as Fast as China?	753
Solved Problem 21.2: Are Future Budget		The Benefits of Globalization	756
Deficits a Threat to the Economy?	711	22.5 Growth Policies	756
21.3 The Business Cycle	713	Enhancing Property Rights and the Rule of Law	756
Some Basic Business Cycle Definitions	713	Making the Connection: Will China's Standard of	
How Do We Know When the Economy Is in a		Living Ever Exceed That of the United States?	757
Recession?	714	Improving Health and Education	758
Making the Connection: Can a Recession Be a		Policies That Promote Technological Change	759
Good Time for a Business to Expand?	715	Policies That Promote Saving and Investment	759
What Happens during the Business Cycle?	716	Is Economic Growth Good or Bad?	759
Don't Let This Happen to You Don't Confuse		Conclusion	761
the Price Level and the Inflation Rate	719		
Will the U.S. Economy Return to Stability?	721	PART 8: Short-Run Fluctuations	
Conclusion	723	- ART 6. Short Run Hacitations	
CHAPTER 22: Long-Run Economic Growth:		CHAPTER 23: Aggregate Expenditure and	
Sources and Policies	730	Output in the Short Run	770
Will Economic Reforms in Mexico Boost Growth?	731	Fluctuating Demand Helps—and Hurts—Intel	
22.1 Economic Growth over Time and around		and Other Firms	771
the World	732	23.1 The Aggregate Expenditure Model	772
Economic Growth from 1,000,000 B.C. to the Present	732	Aggregate Expenditure	772
Making the Connection: Why Did the Industrial		The Difference between Planned Investment and	
Revolution Begin in England?	733	Actual Investment	773
Small Differences in Growth Rates Are Important	734	Macroeconomic Equilibrium	773
Why Do Growth Rates Matter?	734	Adjustments to Macroeconomic Equilibrium	774
Don't Let This Happen to You Don't Confuse the		23.2 Determining the Level of Aggregate	
Average Annual Percentage Change with the		Expenditure in the Economy	775
Total Percentage Change	735	Consumption	775
"The Rich Get Richer and"	735	The Relationship between Consumption and	
Making the Connection: Is Income All That Matters?	736	National Income	778
22.2 What Determines How Fast Economies Grow?	737	Income, Consumption, and Saving	780
The Per-Worker Production Function	738	Solved Problem 23.2: Calculating the Marginal	
Which Is More Important for Economic Growth:		Propensity to Consume and the Marginal	
More Capital or Technological Change?	739	Propensity to Save	781
Technological Change: The Key to Sustaining		Planned Investment	782
Economic Growth	739	Making the Connection: Is Student Loan Debt	=00
Making the Connection: What Explains the	7.40	Causing Fewer Young People to Buy Houses?	783
Economic Failure of the Soviet Union?	740	Government Purchases	785
Solved Problem 22.2: Using the Economic		Net Exports	786
Growth Model to Analyze the Failure of	7 4 1	Making the Connection: The iPhone Is Made	700
the Soviet Economy	741	in China or Is It?	788

How the Federal Reserve Manages the		Why Doesn't the Fed Target Both the Money	
Money Supply	876	Supply and the Interest Rate?	917
The "Shadow Banking System" and the Financial		The Taylor Rule	918
Crisis of 2007–2009	878	Solved Problem 26.5: Applying the Taylor Rule	919
25.5 The Quantity Theory of Money	881	Inflation Targeting	920
Connecting Money and Prices: The Quantity		Making the Connection: Should the Fed Worry	
Equation	881	about the Prices of Food and Gasoline?	921
The Quantity Theory Explanation of Inflation How Accurate Are Forecasts of Inflation Based	881	26.6 Fed Policies during the 2007–2009 Recession The Inflation and Deflation of the Housing	923
on the Quantity Theory?	882	Market Bubble	923
High Rates of Inflation	883	The Changing Mortgage Market	925
Making the Connection: The German		The Role of Investment Banks	925
Hyperinflation of the Early 1920s	884	Making the Connection: The Wonderful World	
Conclusion	885	of Leverage	926
		The Fed and the Treasury Department Respond	927
CHAPTER 26: Monetary Policy	894	Conclusion	929
Why Would a Bank Pay a Negative Interest Rate?	895	CHAPTER 27: Fiscal Policy	938
26.1 What Is Monetary Policy?	896	·	
The Goals of Monetary Policy	896	Does Government Spending Create Jobs?	939
26.2 The Money Market and the Fed's Choice	000	27.1 What Is Fiscal Policy?	940
of Monetary Policy Targets	898	What Fiscal Policy Is and What It Isn't	940
Monetary Policy Targets	898	Automatic Stabilizers versus Discretionary	0.40
The Demand for Money	898	Fiscal Policy	940
Shifts in the Money Demand Curve	899	An Overview of Government Spending and Taxes	0.41
How the Fed Manages the Money Supply: A Quick Review	900		941
Equilibrium in the Money Market	900	Making the Connection: Is Spending on Social Security and Medicare a Fiscal Time Bomb?	943
A Tale of Two Interest Rates	900	27.2 The Effects of Fiscal Policy on Real GDP	943
Choosing a Monetary Policy Target	901	and the Price Level	945
The Importance of the Federal Funds Rate	903	Expansionary and Contractionary Fiscal Policy	945
26.3 Monetary Policy and Economic Activity	904	Don't Let This Happen to You Don't Confuse	ノサノ
How Interest Rates Affect Aggregate Demand	904	Fiscal Policy and Monetary Policy	946
The Effects of Monetary Policy on Real GDP	704	A Summary of How Fiscal Policy Affects	740
and the Price Level	905	Aggregate Demand	947
Making the Connection: Too Low for Zero:	707	27.3 Fiscal Policy in the Dynamic Aggregate	/ 1/
Central Banks, Quantitative Easing, and		Demand and Aggregate Supply Model	947
Negative Interest Rates	906	27.4 The Government Purchases and	.,
Can the Fed Eliminate Recessions?	908	Tax Multipliers	949
Fed Forecasts	909	The Effect of Changes in the Tax Rate	951
Making the Connection: Trying to Hit a Moving		Taking into Account the Effects of	
Target: Making Policy with "Real-Time Data"	910	Aggregate Supply	951
A Summary of How Monetary Policy Works	911	The Multipliers Work in Both Directions	952
Don't Let This Happen to You Remember That		Solved Problem 27.4: Fiscal Policy Multipliers	952
with Monetary Policy, It's the Interest Rates—		27.5 The Limits to Using Fiscal Policy to	
Not the Money—That Counts	912	Stabilize the Economy	953
26.4 Monetary Policy in the Dynamic Aggregate		Making the Connection: Why Was the	
Demand and Aggregate Supply Model	912	Recession of 2007–2009 So Severe?	954
The Effects of Monetary Policy on Real GDP and		Does Government Spending Reduce Private	
the Price Level: A More Complete Account	913	Spending?	955
Using Monetary Policy to Fight Inflation	914	Crowding Out in the Short Run	955
Solved Problem 26.4: The Effects of Monetary		Crowding Out in the Long Run	957
Policy	915	Fiscal Policy in Action: Did the Stimulus Package	
26.5 A Closer Look at the Fed's Setting of		of 2009 Succeed?	957
Monetary Policy Targets	917	Making the Connection: Do We Depend Too	
Should the Fed Target the Money Supply?	917	Much on the Fed?	962

27.6 Deficits, Surpluses, and Federal		Is the Short-Run Phillips Curve Really	
Government Debt	963	Vertical?	997
How the Federal Budget Can Serve as an		Real Business Cycle Models	998
Automatic Stabilizer	964	28.4 Federal Reserve Policy from the 1970s to	
Making the Connection: Did Fiscal Policy Fail		the Present	998
during the Great Depression?	965	The Effect of a Supply Shock on the Phillips Curve	998
Should the Federal Budget Always Be Balanced?	966	Paul Volcker and Disinflation	999
Solved Problem 27.6: The Greek Government		Don't Let This Happen to You Don't Confuse	
Confronts a Budget Deficit	966	Disinflation with Deflation	1001
The Federal Government Debt	967	Solved Problem 28.4: Using Monetary Policy to	
Is Government Debt a Problem?	967	Lower the Inflation Rate	1001
27.7 The Effects of Fiscal Policy in the Long Run	968	Alan Greenspan, Ben Bernanke, Janet Yellen, and	
The Long-Run Effects of Tax Policy	968	the Crisis in Monetary Policy	1003
Tax Simplification	969	Making the Connection: Should the Fed	
The Economic Effect of Tax Reform	969	Attempt to Guide the Expectations	
How Large Are Supply-Side Effects?	970	of Investors?	1005
Conclusion	971	The Debate over the Fed's Future	1006
		Conclusion	1009
Appendix: A Closer Look at the Multiplier	979		
An Expression for Equilibrium Real GDP	979		
A Formula for the Government Purchases		PART 10: The International Economy	
Multiplier	980		
A Formula for the Tax Multiplier	981	CHAPTER 29: Macroeconomics in an	
The "Balanced Budget" Multiplier	981		1017
The Effects of Changes in Tax Rates on the		Open Economy	1016
Multiplier	982	IBM Sings the Dollar Blues	1017
The Multiplier in an Open Economy	982	29.1 The Balance of Payments: Linking the	
1 ,		United States to the International Economy	1018
CHAPTER 28: Inflation, Unemployment, and		The Current Account	1018
	004	The Financial Account	1019
Federal Reserve Policy	984	The Capital Account	1020
Why Does Goodyear Worry about Monetary		Why Is the Balance of Payments Always Zero?	1021
Policy?	985	Don't Let This Happen to You Don't Confuse	
28.1 The Discovery of the Short-Run Trade-Off		the Balance of Trade, the Current Account	
Between Unemployment and Inflation	986	Balance, and the Balance of Payments	1021
Explaining the Phillips Curve with		Solved Problem 29.1: Understanding the	
Aggregate Demand and Aggregate Supply Curves	987	Arithmetic of the Balance of Payments	1022
Is the Phillips Curve a Policy Menu?	988	29.2 The Foreign Exchange Market	
Is the Short-Run Phillips Curve Stable?	988	and Exchange Rates	1023
The Long-Run Phillips Curve	988	Making the Connection: Exchange Rate Listings	1023
The Role of Expectations of Future Inflation	989	Equilibrium in the Market for Foreign Exchange	1024
Making the Connection: Do Workers Understand		How Do Shifts in Demand and Supply	
Inflation?	990	Affect the Exchange Rate?	1025
28.2 The Short-Run and Long-Run		Some Exchange Rates Are Not Determined by	
Phillips Curves	991	the Market	1027
Shifts in the Short-Run Phillips Curve	992	How Movements in the Exchange Rate	
How Does a Vertical Long-Run Phillips Curve Affect		Affect Exports and Imports	1027
Monetary Policy?	992	Making the Connection: Is a Strong Currency	
Making the Connection: Does the Natural Rate		Good for a Country?	1027
of Unemployment Ever Change?	994	Don't Let This Happen to You Don't	
Solved Problem 28.2: Changing Views of the		Confuse What Happens When a Currency	
Phillips Curve	995	Appreciates with What Happens When	
28.3 Expectations of the Inflation Rate and		It Depreciates	1029
Monetary Policy	995	Solved Problem 29.2: Subaru Benefits	/
The Implications of Rational Expectations for		from a Weak Yen	1029
Monetary Policy	996	The Real Exchange Rate	1030
		0	

XXIV CONTENTS

29.3 The International Sector and National		Making the Connection: The Big Mac Theory	
Saving and Investment		of Exchange Rates	
Net Exports Equal Net Foreign Investment	1031	Solved Problem 30.2: Calculating	
Domestic Saving, Domestic Investment,		Purchasing Power Parity Exchange	
and Net Foreign Investment	1031	Rates Using Big Macs	1050
Solved Problem 29.3: Arriving at the Saving		The Euro	1052
and Investment Equation	1032	Making the Connection: Greece and	
29.4 The Effect of a Government Budget Deficit		Germany: Diverse Economies,	
on Investment	1033	Common Currency	1053
Making the Connection: Why Is the United		Pegging against the Dollar	1055
States Called the "World's Largest Debtor"?	1035	Making the Connection: The Chinese Yuan:	
29.5 Monetary Policy and Fiscal Policy		The World's Most Controversial Currency	1057
in an Open Economy	1036	30.3 International Capital Markets	1059
Monetary Policy in an Open Economy	1036	Conclusion	1061
Fiscal Policy in an Open Economy	1037		
Conclusion		Appendix: The Gold Standard and the Bretton	
		Woods System	1066
CHAPTER 30: The International Financial		The Gold Standard	1066
System		The End of the Gold Standard	1066
		The Bretton Woods System	1067
Bayer Uses a Weak Euro to Increase Sales	1045	The Collapse of the Bretton Woods System	1068
30.1 Exchange Rate Systems	1046	Glossary	G-1
Don't Let This Happen to You Remember That		Glossaly	9-1
Modern Currencies Are Fiat Money	1047	Company Index	I-1
30.2 The Current Exchange Rate System		Subject Index	
The Floating Dollar	1047	Subject Index	
What Determines Exchange Rates in the Long Run?	1048	Credits	C-1





The following chart helps you organize your syllabus based on your teaching preferences and objectives:

Core	Optional	Policy
Chapter 1: Economics: Foundations and Models	Chapter 1 Appendix: Using Graphs and Formulas	
Chapter 2: Trade-offs, Comparative Advantage, and the Market System		
Chapter 3: Where Prices Come From: The Interaction of Demand and Supply		
	Chapter 4 Appendix: Quantitative Demand and Supply Analysis	Chapter 4: Economic Efficiency, Government Price Setting, and Taxes
		Chapter 5: Externalities, Environmental Policy, and Public Goods
Chapter 6: Elasticity: The Responsiveness of Demand and Supply		
		Chapter 7: The Economics of Health Care
	Chapter 8: Firms, the Stock Market, and Corporate Governance	
	Chapter 8 Appendix: Tools to Analyze Firms' Financial Information	
Chapter 9: Comparative Advantage and the Gains from International Trade		
	Chapter 10: Consumer Choice and Behavioral Economics	
	Chapter 10 Appendix: Using Indifference Curves and Budget Lines to Understand Consumer Behavior	
Chapter 11: Technology, Production, and Costs	Chapter 11 Appendix: Using Isoquants and Isocost Lines to Understand Production and Cost	
Chapter 12: Firms in Perfectly Competitive Markets		
Chapter 13: Monopolistic Competition: The Competitive Model in a More Realistic Setting		
Chapter 14: Oligopoly: Firms in Less Competitive Markets		
Chapter 15: Monopoly and Antitrust Policy		
	Chapter 16: Pricing Strategy	

Core	Optional	Policy
Chapter 17: The Markets for Labor and Other Factors of Production		
		Chapter 18: Public Choice, Taxes, and the Distribution of Income
Chapter 19: GDP: Measuring Total Production and Income		
Chapter 20: Unemployment and Inflation		
Chapter 21: Economic Growth, the Financial System, and Business Cycles		
Chapter 22: Long-Run Economic Growth: Sources and Policies		
	Chapter 23: Aggregate Expenditure and Output in the Short Run	
	Chapter 23 Appendix: The Algebra of Macroeconomic Equilibrium	
Chapter 24: Aggregate Demand and Aggregate Supply Analysis		
	Chapter 24 Appendix: Macroeconomic Schools of Thought	
Chapter 25: Money, Banks, and the Federal Reserve System		
		Chapter 26: Monetary Policy
	Chapter 27 Appendix: A Closer Look at the Multiplier	Chapter 27: Fiscal Policy
		Chapter 28: Inflation, Unemployment, and Federal Reserve Policy
	Chapter 29: Macroeconomics in an Open Economy	
	Chapter 30: The International Financial System	
	Chapter 30 Appendix: The Gold Standard and the Bretton Woods System	



PREFACE

Our approach in this new edition remains what it was in the first edition, published more than 10 years ago: To provide students and instructors with an economics text that delivers complete economics coverage with many real-world business examples. Our goal has been to teach economics in a "widget-free" way by using real-world business and policy examples. We are gratified by the enthusiastic response from students and instructors who have used the first five editions of this book and who have made it one of the best-selling economics textbooks on the market.

Much has happened in the U.S. and world economies since we prepared the previous edition. We have incorporated many of these developments in the new real-world examples in this edition and also in the digital resources.

Digital Resources

While our basic approach of placing applications in the forefront of the discussion remains the same, this new edition has been thoroughly revised. We have a wide array of digital resources for students and instructors to use with either the eText version of the book or the MyEconLab supplement to the printed text. Below is an overview. Please see Preface pages 15–19 for more details.

Digital Features Located in MyEconLab

MyEconLab is a unique online course management, testing, and tutorial resource. It is included with the eText version of the book or as a supplement to the print book. Students and instructors will find the following online resources to accompany the sixth edition:

- Videos. There are more than 100 Making the Connection features in the book that provide real-world reinforcement of key concepts. Each feature is accompanied by a two- or three-minute video of the author explaining the key point of that Making the Connection. Related assessment is included with each video, so students can test their understanding. The goal of these videos is to summarize key content and bring the applications to life. In our experience, many students benefit from this type of online learning and assessment.
- Concept Checks. Each section of each learning objective concludes with an online Concept Check that contains one or two multiple-choice, true/false, or fill-in questions. These checks act as "speed bumps" that encourage students to stop and check their understanding of fundamental terms and concepts before moving on to the next section. The goal of this digital resource is to help students assess their progress on a section-by-section basis, so they can be better prepared for homework, quizzes, and exams.
- Animations. Graphs are the backbone of introductory economics, but many students struggle to understand and work with them. Each of the 267 numbered figures in the text has a supporting animated version online. The goal of this digital resource is to help students understand shifts in curves, movements along curves, and changes in equilibrium values. Having an animated version of a graph helps students who have difficulty interpreting the static version in the printed text. Graded practice exercises are included with the animations. In our experience, many students benefit from this type of online learning.
- **Interactive Solved Problems.** Many students have difficulty applying economic concepts to solving problems. The goal of this digital resource is to help students overcome this hurdle by giving them a model of how to solve an economic problem by breaking it down step by step. Each of the 60 *Solved Problems* in the printed text is accompanied by a similar problem online, so students can have more practice and build their

- problem-solving skills. These interactive tutorials help students learn to think like economists and apply basic problem-solving skills to homework, quizzes, and exams. The goal is for students to build skills they can use to analyze real-world economic issues they hear and read about in the news. Each *Solved Problem* in MyEconLab and the digital eText also includes at least one additional graded practice exercise for students.
- Graphs Updated with Real-Time Data from FRED. Approximately 25 graphs are continuously updated online with the latest available data from FRED (Federal Reserve Economic Data), which is a comprehensive, up-to-date data set maintained by the Federal Reserve Bank of St. Louis. Students can display a pop-up graph that shows new data plotted in the graph. The goal of this digital feature is to help students understand how to work with data and understand how including new data affects graphs.
- Interactive Problems and Exercises Updated with Real-Time Data from FRED. The end-of-chapter problems in select chapters include *Real-Time Data Exercises* that use the latest data from FRED. The book contains more than 50 of these exercises. The goals of this digital feature are to help students become familiar with this key data source, learn how to locate data, and develop skills in interpreting data.

New to the Sixth Edition Chapters

- All companies in the chapter openers have been either replaced with new companies or updated with current information.
- Chapters 1–4 include new An Inside Look news articles and analyses to help students apply economic thinking to current events and policy debates. Additional news articles and analyses are updated weekly on MyEconLab.
- There are 38 new *Making the Connection* features to help students tie economic concepts to current events and policy issues.
- There are 16 new *Solved Problems*. This feature helps students break down and answer economic problems step by step.

New Chapter Openers, *Making the Connections*, *Solved Problems*, and *Inside Looks*

Here are the new or heavily revised chapter-opening business cases and accompanying *Inside Look* news articles. The business or issue introduced in the chapter opener is revisited within the chapter in either a *Making the Connection* or a *Solved Problem*. The following are new to this edition. Please see the detailed table of contents for the list of features for all chapters.

Chapter 1, "Economics: Foundations and Models," opens with a new discussion of whether smart devices will revolutionize health care and closes with *An Inside Look* newspaper article and analysis of how Google is adding to its growing list of technological innovations by partnering with Swiss pharmaceutical company Novartis to develop smart contact lenses to help patients manage diabetes. New *Solved Problem* 1.1 examines how managers at medical technology firm OraSure use marginal analysis to make an advertising decision. A new *Making the Connection* examines how opportunity costs can help us understand why many students have stopped attending college football games.

Chapter 2, "Trade-offs, Comparative Advantage, and the Market System," opens with a new discussion of the manufacturing decisions managers at Tesla Motors face and closes with An Inside Look that discusses the resources Apple has assembled to meet an aggressive plan to develop and produce an electric vehicle as early as 2020. A new Making the Connection uses Sir Arthur Conan Doyle's legendary character Sherlock Holmes to illustrate copyright laws for books and movies.

Chapter 3, "Where Prices Come From: The Interaction of Demand and Supply," opens with a new discussion of the market for smartwatches and closes with *An Inside Look* that examines how the Apple smartwatch is inspiring the development of other wearable devices. There are three new *Making the Connections*: "Are Smartwatches Substitutes for Smartphones?"; "Tough Times for Big Macs and Golf"; and "Demand and Supply Trashes Plastic Recycling."

Chapter 4, "Economic Efficiency, Government Price Setting, and Taxes," opens with an updated discussion of how Airbnb and the sharing economy affects rent control policy in San Francisco and closes with An Inside Look that examines why government officials in Malibu, California, imposed a tax on short-term rentals of apartments booked through Airbnb. A new Making the Connection examines why investors expect Uber to be very profitable.

Chapter 5, "Externalities, Environmental Policy, and Public Goods," opens with a new discussion of President Obama's Clean Power Plan. A new *Making the Connection* uses the frequent conflicts between passengers over reclining airline seats to illustrate property rights.

Chapter 6, "Elasticity: The Responsiveness of Demand and Supply," opens with a revised and updated discussion of the price elasticity of gasoline. A new *Making the Connection* discusses why Amazon cares about price elasticity.

Chapter 7, "The Economics of Health Care," opens with a new discussion of how the Patient Protection and Affordable Care Act of 2010 could affect the health care plan at T. Cain Grocery, which operates five Piggly Wiggly supermarkets in Alabama and Florida. New *Solved Problem 7.4* shows students how to use the demand and supply model to explain changes in health care spending. A new *Making the Connection* discusses the increasing importance of health care in the U.S. economy.

Chapter 8, "Firms, the Stock Market, and Corporate Governance," opens with a new discussion of Twitter and the benefits and costs of becoming a publicly owned firm. New *Solved Problem 8.2* analyzes why Warren Buffett likes mutual funds, and new *Solved Problem 8.4* discusses whether Dodd-Frank will improve corporate governance. There are two new *Making the Connections*: "Why Are Fewer Young People Starting Businesses?" and "Why Are Many People Poor Stock Market Investors?"

Chapter 9, "Comparative Advantage and the Gains from International Trade," opens with a new discussion of President Obama, Nike, and the Trans-Pacific Partnership (TPP). There are three new *Making the Connections*: "Would New Balance Be Helped or Hurt by the Trans-Pacific Partnership?"; "Smoot-Hawley, the Politics of Tariffs, and Protecting a Vanishing Industry"; and "Protecting Consumer Health or Protecting U.S. Firms from Competition?"

Chapter 10, "Consumer Choice and Behavioral Economics," opens with an updated discussion of a failed pricing strategy at J. C. Penney. A new *Making the Connection* discusses whether Uber is price gouging by charging more when demand for rides is high.

Chapter 11, "Technology, Production, and Costs," opens with a new discussion of MOOCs (massive open online courses). A new *Making the Connection* explains how UPS adopted new technology to deliver more packages with the same number of workers and planes. A new *Solved Problem* in the appendix discusses how firms respond to differences in input price ratios.

Chapter 12, "Firms in Perfectly Competitive Markets," opens with a new discussion of cage-free eggs. New *Solved Problem 12.4* examines when managers should shut down an oil well.

Chapter 13, "Monopolistic Competition: The Competitive Model in a More Realistic Setting," opens with a new discussion of the sources of Chipotle Mexican Grill's success. There are two new *Making the Connections*: "Is the Trend toward Healthy Eating

a Threat to Chipotle's Market Niche?" and "Are All Cupcakes the Same?" New *Solved Problem 13.3* examines Buffalo Wild Wings' strategy to differentiate its restaurants.

Chapter 14, "Oligopoly: Firms in Less Competitive Markets," opens with a new discussion of Apple, Spotify, and the music streaming revolution. The chapter includes two new *Making the Connections*: "Hard Times in Atlantic City" and "Do Airlines Collude on Capacity to Keep Prices High?"

Chapter 15, "Monopoly and Antitrust Policy," includes a new *Making the Connection* that examines whether the National Collegiate Athletic Association (NCAA) should be considered a monopoly. New *Solved Problem 15.5* shows students how to determine a pricing strategy for a MOOC (massive open online course).

Chapter 16, "Pricing Strategy," opens with new coverage of Walt Disney's MagicBands and how the company uses "big data" to help determine pricing. A new *Making the Connection* illustrates how clothing manufacturers can segment their sales by using outlet stores.

Chapter 17, "The Markets for Labor and Other Factors of Production," opens with a new discussion of how Rio Tinto Mines has used robots to replace some workers. There are three new *Making the Connections*: "Is Investing in a College Education a Good Idea?"; "Should You Fear the Effect of Robots on the Labor Market?"; and "Technology and the Earnings of 'Superstars."

Chapter 18, "Public Choice, Taxes, and the Distribution of Income," opens with updated coverage of the debate about tax policy among the 2016 presidential candidates and includes new *Solved Problem 18.4* about income mobility.

Chapter 19, "GDP: Measuring Total Production and Income," opens with updated coverage of how the business cycle affects Ford Motor Company and includes a new *Making the Connection* about how calculating GDP changes the way the standard of living in Nigeria is measured.

Chapter 20, "Unemployment and Inflation," opens with a new discussion of JPMorgan's 2015 decision to lay off workers. There are two new *Making the Connections*: "Eight Million Workers Are Missing!" and "How Should We Categorize Unemployment at JPMorgan Chase?" New *Solved Problem 20.5* shows students how to use data to calculate real hourly wages.

Chapter 21, "Economic Growth, the Financial System, and Business Cycles," opens with a new discussion of how Corning has experienced long-run growth while experiencing the ups and downs of the business cycle. New *Solved Problem 21.1* focuses on the connection between productivity and prosperity, and new *Solved Problem 21.2* shows students how to apply the loanable funds model to analyze the effect of budget deficits.

Chapter 22, "Long-Run Economic Growth: Sources and Policies," opens with a new discussion of whether economic reforms will help to increase Mexico's growth rate and includes a new *Making the Connection* that compares economic growth in Mexico and China.

Chapter 23, "Aggregate Expenditure and Output in the Short Run," opens with an updated opener on the effects of fluctuations in aggregate expenditure on Intel and includes a new *Making the Connection* about the link between student loans and the number of young people purchasing homes.

Chapter 24, "Aggregate Demand and Aggregate Supply Analysis," opens with a new discussion of the effect of the business cycle on Delta Airlines and includes a new *Making the Connection* that discusses how unusually long it took following the 2007–2009 recession for real GDP and employment to return to the levels achieved at the business cycle peak.

Chapter 25, "Money, Banks, and the Federal Reserve System," opens with a new discussion of the 2015 banking crisis in Greece and includes a new *Making the Connection* on peer-to-peer lending.

Chapter 26, "Monetary Policy," opens with a new discussion of the connection between monetary policy and borrowers in Europe paying negative nominal interest rates on bank loans. Two new *Making the Connections* examine the connection between central bank policies of quantitative easing and negative interest rates, and why the Federal Reserve usually ignores fluctuations in food and energy prices.

Chapter 27, "Fiscal Policy," opens with a new discussion of the effects of federal government spending to rebuild a highway leading to the Golden Gate Bridge. A new *Making the Connection* discusses whether macroeconomic policy is too dependent on the Federal Reserve. New *Solved Problem 27.6* analyzes the effects of the Greek government attempting to balance its budget during a recession.

Chapter 28, "Inflation, Unemployment, and Federal Reserve Policy," opens with a new discussion of why a company like Goodyear is concerned about monetary policy. A new *Making the Connection* examines whether it is important for the Fed to provide the public with accurate guidance on the future of monetary policy.

Chapter 29, "Macroeconomics in an Open Economy," opens with a new discussion on how fluctuations in the exchange rate affect IBM's profits. A new *Making the Connection* examines whether a strong dollar is a good for the U.S. economy. New *Solved Problem 29.2* analyzes how Subaru is affected by fluctuations in the value of the yen.

Chapter 30, "The International Financial System," opens with a new discussion about how Bayer deals with fluctuating exchange rates. There are two new *Making the Connections*: "Greece and Germany: Diverse Economies, Common Currency" and "The Chinese Yuan: The World's Most Controversial Currency."

Other Changes to Chapters

- In Chapter 18, Section 18.4, "Income Distribution and Policy," has been reorganized and includes the new subsection "Policies to Reduce Income Inequality."
- Chapter 21 includes a new section that discusses why firms like Corning are particularly vulnerable to fluctuations in demand during the business cycle.
- Chapter 28 includes a new final section that covers the debate over the future of the Fed.
- We have added the following five new tables to present information in an easy-to-read format: Table 1.1, "Issues in Microeconomics and Macroeconomics"; Table 15.2, "Federal Government Standards for Horizontal Mergers"; Table 17.3, "Differences in Education among Ethnic Groups," which presents data on the education levels for three ethnic groups; Table 18.8, "The Effect of Taxes and Transfers on the Distribution of Household Income in the United States"; and Table 26.3, "Treasury and Fed Actions at the Beginning of the Financial Crisis."
- To make room for the new content described earlier, we have cut approximately 35
 Making the Connections and 10 Solved Problems from the previous edition and transferred
 some of them to the book's Instructor's Manual, where they are available for instructors
 who wish to continue using them.
- Figures and tables have been updated with the latest data available.
- Many of the end-of-chapter problems have been either replaced or updated. To most
 chapters, we have added one or two new problems that include graphs for students to
 analyze. Select chapters have a category called *Real-Time Data Exercises*. Some of these
 exercises have been updated for this new edition.
- Finally, we have gone over the text literally line by line, tightening the discussion, rewriting unclear points, and making many small changes. We are grateful to the many instructors and students who made suggestions for improvements in the previous edition. We have done our best to incorporate as many of those suggestions as possible.

The Foundation:

Contextual Learning and Modern Organization

We believe a course is a success if students can apply what they have learned to both their personal lives and their careers, and if they have developed the analytical skills to understand what they read in the media. That's why we explain economic concepts by using many real-world business examples and applications in the chapter openers, graphs, *Making the Connection* features, *An Inside Look* features, and end-of-chapter problems. This approach helps both business majors and liberal arts majors become educated consumers, voters, and citizens. In addition to our widget-free approach, we have a modern organization and place interesting policy topics early in the book to pique student interest.

Microeconomics

We are convinced that students learn to apply economic principles best if they are taught in a familiar context. Whether they become artists, social workers, bankers, or government employees, students benefit from understanding economics. Though business students will have many opportunities to see economic principles in action in various courses, liberal arts students may not. We therefore use many diverse real-world business and policy examples to illustrate economic concepts and develop educated consumers, voters, and citizens. Here are a few highlights of our approach to microeconomics:

- A strong set of introductory chapters. The introductory chapters provide students with a solid foundation in the basics. We emphasize the key ideas of marginal analysis and economic efficiency. In Chapter 4, "Economic Efficiency, Government Price Setting, and Taxes," we use the concepts of consumer and producer surplus to measure the economic effects of price ceilings and price floors as they relate to the familiar examples of rental properties and the minimum wage. (We revisit consumer and producer surplus in Chapter 9, "Comparative Advantage and the Gains from International Trade," where we discuss outsourcing and analyze government policies that affect trade; in Chapter 15, "Monopoly and Antitrust Policy," where we examine the effect of market power on economic efficiency; and in Chapter 16, "Pricing Strategy," where we examine the effect of firm pricing policy on economic efficiency.) In Chapter 8, "Firms, the Stock Market, and Corporate Governance," we provide students with a basic understanding of how firms are organized, raise funds, and provide information to investors. We also illustrate how in a market system entrepreneurs meet consumer wants and efficiently organize production.
- Early coverage of policy issues. To expose students to policy issues early in the course, we discuss health care policy in Chapter 1, "Economics: Foundations and Models"; rent control and the minimum wage in Chapter 4, "Economic Efficiency, Government Price Setting, and Taxes"; air pollution, global warming, and public goods in Chapter 5, "Externalities, Environmental Policy, and Public Goods"; government policy toward illegal drugs in Chapter 6, "Elasticity: The Responsiveness of Demand and Supply"; and health care policy in Chapter 7, "The Economics of Health Care."
- Complete coverage of monopolistic competition. We devote a full chapter, Chapter 13, "Monopolistic Competition: The Competitive Model in a More Realistic Setting," to monopolistic competition prior to covering oligopoly and monopoly in Chapter 14, "Oligopoly: Firms in Less Competitive Markets," and Chapter 15, "Monopoly and Antitrust Policy." Although many instructors cover monopolistic competition very briefly or dispense with it entirely, we think it is an overlooked tool for reinforcing the basic message of how markets work in a context that is much more familiar to students than are the agricultural examples that dominate other discussions of perfect competition. We use the monopolistic competition model to introduce the

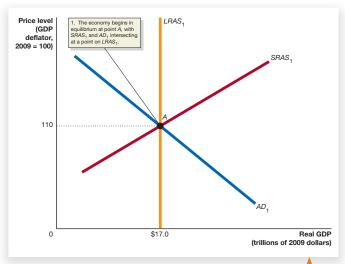
downward-sloping demand curve material usually introduced in a monopoly chapter. This approach helps students grasp the important point that nearly all firms—not just monopolies—face downward-sloping demand curves. Covering monopolistic competition directly after perfect competition also allows for early discussion of topics such as brand management and sources of competitive success. Nevertheless, we wrote the chapter so that instructors who prefer to cover monopoly (Chapter 15, "Monopoly and Antitrust Policy") directly after perfect competition (Chapter 12, "Firms in Perfectly Competitive Markets") can do so without loss of continuity.

- Extensive, realistic game theory coverage. In Chapter 14, "Oligopoly: Firms in Less Competitive Markets," we use game theory to analyze competition among oligopolists. Game theory helps students understand how companies with market power make strategic decisions in many competitive situations. We use familiar companies such as Apple, Amazon, Dell, Spotify, and Walmart in our game theory applications.
- Unique coverage of pricing strategy. In Chapter 16, "Pricing Strategy," we explore how firms use pricing strategies to increase profits. Students encounter pricing strategies everywhere—when they buy a movie ticket, book a flight for spring break, or research book prices online. We use these relevant, familiar examples to illustrate how companies use strategies such as price discrimination, cost-plus pricing, and two-part tariffs.


Macroeconomics

Students come to study macroeconomics with a strong interest in understanding events and developments in the economy. We try to capture that interest and develop students' economic intuition and understanding. We present macroeconomics in a way that is modern and based in the real world of business and economic policy. And we believe we achieve this presentation without making the analysis more difficult. We avoid the recent trend of using simplified versions of intermediate models, which are often more detailed and complex than what students need to understand the basic macroeconomic issues. Instead, we use a more realistic version of the familiar aggregate demand and aggregate supply model to analyze short-run fluctuations and monetary and fiscal policy. We also avoid the "dueling schools of thought" approach often used to teach macroeconomics at the principles level. We emphasize the many areas of macroeconomics where most economists agree. And we present throughout real business and policy situations to develop students' intuition. Here are a few highlights of our approach to macroeconomics:

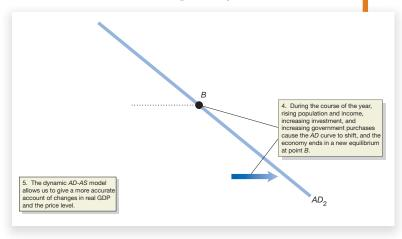
- A broad discussion of macro statistics. Many students pay at least some attention to the financial news and know that the release of statistics by federal agencies can cause movements in stock and bond prices. A background in macroeconomic statistics helps clarify some of the policy issues encountered in later chapters. In Chapter 19, "GDP: Measuring Total Production and Income," and Chapter 20, "Unemployment and Inflation," we provide students with an understanding of the uses and potential shortcomings of the key macroeconomic statistics, without getting bogged down in the minutiae of how the statistics are constructed. So, for instance, we discuss the important differences between the payroll survey and the household survey for understanding conditions in the labor market. We explain why financial markets react more strongly to news from the payroll survey. We provide a discussion of the employment-population ratio, which is not covered in some other books but which many economists regard as a key measure of labor market performance. Chapter 26, "Monetary Policy," discusses why the Federal Reserve prefers to measure inflation using the core personal consumption expenditures price index rather than the consumer price index.
- Early coverage of long-run topics. We place key macroeconomic issues in their long-run context in Chapter 21, "Economic Growth, the Financial System, and Business Cycles," and Chapter 22, "Long-Run Economic Growth: Sources and Policies."



The first acetate overlay adds the shifts in the long- and short-run aggregate supply curves.



The second acetate overlay adds the shifts in the aggregate demand curve to complete the dynamic model.



Chapter 21 puts the business cycle in the context of underlying long-run growth and discusses what actually happens during the phases of the business cycle. We believe this material is important if students are to have the understanding of business cycles they will need to interpret economic events; this material is often discussed only briefly or omitted entirely in other books. We know that many instructors prefer to have a short-run orientation to their macro courses, with a strong emphasis on policy. Accordingly, we have structured Chapter 21 so that its discussion of long-run growth is sufficient for instructors who want to move quickly to short-run analysis. Chapter 22 uses a simple neoclassical growth model to explain important growth issues. We apply the model to topics such as the decline of the Soviet economy, the long-run prospects for growth in China, the implications of the slowdown in productivity growth for the U.S. economy, and the failure of many developing countries to sustain high growth rates. And we challenge students with the discussion "Why Isn't the Whole World Rich?"

A dynamic model of aggregate demand and aggregate supply. We take a fresh approach to the standard aggregate demand and aggregate supply (AD–AS) model. We realize there is no good, simple alternative to using the AD-AS model when explaining movements in the price level and in real GDP. But we know that more instructors are dissatisfied with the AD-AS model than with any other aspect of the macro principles course. The key problem, of course, is that AD-AS is a static model that attempts to account for dynamic changes in real GDP and the price level. Our approach retains the basics of the AD-AS model but makes it more accurate and useful by making it more dynamic. We emphasize two points: (1) Changes in the position of the short-run (upwardsloping) aggregate supply curve depend mainly on the state of expectations of the inflation rate and (2) the existence of growth in the economy means that the long-run (vertical) aggregate supply curve shifts to the right every year. This "dynamic" AD-AS model provides students with a more accurate understanding of the causes and consequences of fluctuations in real GDP and the price level. Chapter 24, "Aggregate Demand and Aggregate Supply Analysis," includes a three-layer, full-color acetate for the key introductory dynamic AD-AS graph (Figure 24.8, "A Dynamic Aggregate Demand and Aggregate Supply Model,"

on page 838 and reproduced on the left). We created this acetate to help students see how the graph builds step by step and to help make the graph easier for instructors to present. The acetate will help instructors who want to use dynamic *AD–AS* in class but believe the model needs to be developed carefully. We introduce this model in Chapter 24 and use it to discuss monetary policy in Chapter 26, "Monetary Policy," and

- fiscal policy in Chapter 27, "Fiscal Policy." The material on dynamic *AD*–*AS* is presented in self-contained sections in Chapters 24, 26, and 27, so instructors may safely omit the sections on the dynamic *AD*–*AS* model without any loss in continuity to the discussion of macroeconomic theory and policy.
- Extensive coverage of monetary policy. Because of the central role monetary policy plays in the economy and in students' curiosity about business and financial news, we devote two chapters—Chapter 26, "Monetary Policy," and Chapter 28, "Inflation, Unemployment, and Federal Reserve Policy"—to the topic. We emphasize the issues involved in the Fed's choice of monetary policy targets, and we include coverage of the Taylor rule. We also cover the debate over the Fed's policies, including recent proposals in Congress to reduce the Fed's independence.
- Coverage of both the demand-side and supply-side effects of fiscal policy. Our
 discussion of fiscal policy in Chapter 27, "Fiscal Policy," carefully distinguishes between
 automatic stabilizers and discretionary fiscal policy. We also provide significant coverage of the supply-side effects of fiscal policy.
- A self-contained but thorough discussion of the Keynesian income—expenditure approach. The Keynesian income—expenditure approach (the "45°-line diagram," or "Keynesian cross") is useful for introducing students to the short-run relationship between spending and production. Many instructors, however, prefer to omit this material. Therefore, we use the 45°-line diagram only in Chapter 23, "Aggregate Expenditure and Output in the Short Run." The discussions of monetary and fiscal policy in Chapter 26, "Monetary Policy," and Chapter 27, "Fiscal Policy," respectively, uses only the AD—AS model, making it possible to omit Chapter 23.
- Extensive international coverage. We include three chapters devoted to international topics: Chapter 9, "Comparative Advantage and the Gains from International Trade," Chapter 29, "Macroeconomics in an Open Economy," and Chapter 30, "The International Financial System." Having a good understanding of the international trading and financial systems is essential to understanding the macroeconomy and to satisfying students' curiosity about the economic world around them. In addition to the material in our three international chapters, we weave international comparisons into the narratives of several other chapters, including our discussion of labor market policies in Chapter 28, "Inflation, Unemployment, and Federal Reserve Policy," and central banking in Chapter 25, "Money, Banks, and the Federal Reserve System."
- **Flexible chapter organization.** Because we realize that there are a variety of approaches to teaching principles of macroeconomics, we have structured our chapters for maximum flexibility. For example, our discussion of long-run economic growth in Chapter 21, "Economic Growth, the Financial System, and Business Cycles," makes it possible for instructors to omit the more thorough discussion of these issues in Chapter 22, "Long-Run Economic Growth: Sources and Policies." Our discussion of the Keynesian 45°-line diagram is confined to Chapter 23, "Aggregate Expenditure and Output in the Short Run," so that instructors who do not use this approach can proceed directly to aggregate demand and aggregate supply analysis in Chapter 24, "Aggregate Demand and Aggregate Supply Analysis." While we devote two chapters to monetary policy, the first of these—Chapter 26, "Monetary Policy"—is a self-contained discussion, so instructors may safely omit the material in Chapter 28, "Inflation, Unemployment, and Federal Reserve Policy," if they choose to. Finally, instructors may choose to omit all three of the international chapters (Chapter 9, "Comparative Advantage and the Gains from International Trade," Chapter 29, "Macroeconomics in an Open Economy," and Chapter 30, "The International Financial System"), cover just Chapter 9 on international trade, cover just Chapter 29, or cover Chapters 29 and 30 while omitting Chapter 9. Please refer to the flexibility chart on pages xxvi-xxvii to help select the chapters and order best suited to your classroom needs.

Special Features:

A Real-World, Hands-on Approach to Learning Economics


Business Cases and An Inside Look News Articles

Each chapter-opening case provides a real-world context for learning, sparks students' interest in economics, and helps unify the chapter. The case describes an actual company facing a real situation. The company is integrated in the narrative, graphs, and pedagogical features of the chapter. Some of the chapter openers focus on the role of entrepreneurs in developing new products and bringing them to market. For example, Chapter 1 discusses Walter De Brouwer, the founder of Scanadu, which develops smart devices for health care; Chapter 2 discusses Elon Musk of Tesla Motors; and Chapter 13 discusses Steve Ells of Chipotle Mexican Grill. Here are a few examples of companies we discuss in the chapter openers:

- Tesla Motors (Chapter 2, "Trade-offs, Comparative Advantage, and the Market System")
- Apple (Chapter 3, "Where Prices Come From: The Interaction of Demand and Supply")
- Twitter (Chapter 8, "Firms, the Stock Market, and Corporate Governance")
- Delta Airlines (Chapter 24, "Aggregate Demand and Aggregate Supply Analysis")



An Inside Look is a two-page feature that shows students how to apply the concepts from the chapter to the analysis of a news article. The feature appears at the end of Chapters 1–4. An Inside Look feature presents an excerpt from an article, analysis of the article, a graph(s), and critical thinking questions. Additional articles are located on MyEconLab, where they are continuously updated.



Economics in Your Life

After the chapter-opening real-world business case, we have added a personal dimension to the chapter opener with a feature titled *Economics in Your Life*, which asks students to consider how economics affects their lives. The feature piques the interest of students and emphasizes the connection between the material they are learning and their experiences.

Economics in Your Life

Will You Buy a Smartphone or a Smartwatch?

You use your smartphone mainly to text, read e-mail, and keep track of your appointments. Your smartphone is old, though, and you are thinking of buying a new one ... or should you buy a smartwatch? What factors are most important in your decision: the features of a smartwatch versus a smartphone, or the relative prices of these products? If you know that you are soon going to get a raise at your job, would you be more likely to buy a smartwatch? As you read this chapter, try to answer these questions. You can check your answers against those we provide on page 97 at the end of this chapter.

At the end of the chapter, we use the chapter concepts to answer the questions asked at the beginning of the chapter.

Continued from page 73

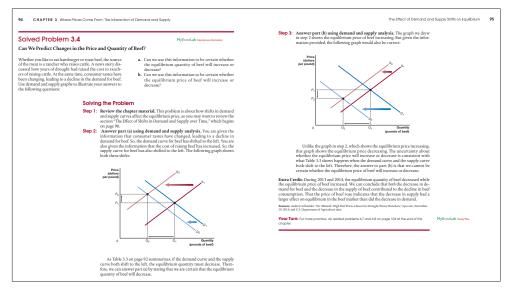
Economics in Your Life

Will You Buy a Smartphone or a Smartwatch?

At the beginning of this chapter, we asked you to consider how you might choose between buying a smartwatch and buying a smartphone. There are certain activities, such as watching YouTube or Netflix, that you can do on a smartphone but not on a smartwatch. There are other activities, such as tracking calories burned during a workout, that are probably easier to do on a smartwatch. If you can engage in the activities you like most on either device, then you probably consider the two devices to be close substitutes, and you are likely to buy the one with the lower price. Suppose that you are currently leaning toward buying a smartphone because its price is lower than the price of a comparable smartwatch. If an increase in your income would cause you to change your decision and buy the smartwatch, then the smartphone is an inferior good for you.

The following are examples of the topics we cover in the Economics in Your Life feature:

- Will you buy a smartphone or a smartwatch? (Chapter 3, "Where Prices Come From: The Interaction of Demand and Supply")
- Is your take-home pay affected by what your employer spends on your health insurance? (Chapter 7, "The Economics of Health Care")
- Is an employer likely to cut your pay during a recession? (Chapter 24, "Aggregate Demand and Aggregate Supply Analysis")



Solved Problems

Many students have great difficulty handling applied economics problems. We help students overcome this hurdle by including in each chapter two or three worked-out problems tied to select chapter-opening learning objectives. Our goals are to keep students focused on the main ideas of each chapter and give them a model of how to solve an economic problem by breaking it down step by step. Additional exercises in the end-of-chapter Problems and Applications section are tied to every Solved Problem.

Additional *Solved Problems* appear in the *Instructor's Manuals*. In addition, the Test Item Files include problems tied to the *Solved Problems* in the main book.

Don't Let This Happen to You

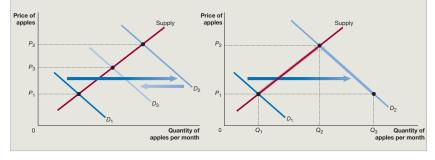
Remember: A Change in a Good's Price Does *Not* Cause the Demand or Supply Curve to Shift

Suppose a student is asked to draw a demand and supply graph to illustrate how an increase in the price of oranges would affect the market for apples, with other variables being constant. He draws the graph on the left and explains it as follows: "Because apples and oranges are substitutes, an increase in the price of oranges will cause an initial shift to the right in the demand curve for apples, from D_1 to D_2 . However, because this initial shift in the demand curve for apples results in a higher price for apples, P_2 , consumers will find apples less desirable, and the demand curve will shift to the left, from D_2 to D_3 , resulting in a final equilibrium price of P_3 ." Do you agree or disagree with the student's analysis?

You should disagree. The student has correctly understood that an increase in the price of oranges will cause the demand curve for apples to shift to the right. But, the second demand curve shift the student describes, from D_2 to D_5 , will not take place. Changes in the price of a product do not result in shifts in the product's demand curve. Changes in the price of a product result only in movements along a demand curve.

The graph on the right shows the correct analysis. The increase in the price of oranges causes the demand curve for apples to increase from D_1 to D_2 . At the original price, P_1 , the increase in demand initially results in a shortage of apples equal to $Q_3 - Q_1$. But, as we have seen, a shortage causes the price to increase until the shortage is eliminated. In this case, the price will rise to P_3 , where both the quantity demanded and the quantity supplied are equal to Q_2 . Notice that the increase in price causes a decrease in the quantity demanded, from Q_3 to Q_2 , but does not cause a decrease in demand.

Your Turn: Test your understanding by doing related problems 4.13 and 4.14 on page 105 at the end of this chapter.



Don't Let This Happen to You

We know from many years of teaching which concepts students find most difficult. Each chapter contains a box feature called *Don't Let This Happen to You* that alerts students to the most common pitfalls in that chapter's material. We follow up with a related question in the end-of-chapter *Problems and Applications* section.

Making the Connection

Each chapter includes two to four *Making the Connection* features that provide real-world reinforcement of key concepts and help students learn how to interpret what they read on the Web and in newspapers. Most *Making the Connection* features use relevant, stimulating, and provocative news stories focused on businesses and policy issues. One-third of them are new to this edition, and most others have been updated. Several discuss health care, which remains a pressing policy issue. Each *Making the Connection* has at least one supporting

end-of-chapter problem to allow students to test their understanding of the topic discussed.

Making the Connection MyEconLab Video

Are Smartwatches Substitutes for Smartphones?

Two products are rarely perfect substitutes because consumers may find them more or less useful for some purposes. As Apple and

other firms began selling smartwatches, a key question they needed to answer was whether consumers considered smartwatches close substitutes for smartphones. You can use either a smartwatch or a smartphone to check the time, send a text, keep a list of appointments, or use a GPS map. But you need a smartphone if you want to surf the Web or watch a movie, while you are better off buying a smartwatch if you want to monitor your heartbeat or keep track of how many calories you are burning while exercising.

So smartwatches and smartphones are substitutes—but they aren't perfect substitutes. To correctly forecast sales and produce the correct quantity of smartwatches, firms that sell them need to evaluate how close substitutes consumers consider smartwatches and smartphones to be. Many people who might consider buying a smartwatch already own a smartphone. So the closer consumers consider the two products to be as substitutes, the less likely they are to buy a smartwatch in addition to a smartphone.

When Apple introduced the Apple Watch in 2015, sales were initially very strong, which would seem to indicate that many consumers believed that the unique features of the smartwatch made it worth buying, even if they owned a smartphone. Some analysts, though, wondered how large future sales would be after people who buy each new electronic device soon after it hits the market—early adopters—had made their purchases. One early reviewer of the Apple Watch noted that he was unsure "that I need this thing on my wrist every day." Similarly, the *Economist* magazine offered the opinion, "Apple seems unlikely to turn its watch into the next big must-have gadget. ... People are unlikely to want to shell out ... \$350 ... for something with so few extra functions."

Other industry observers were more optimistic about the size of the market for smartwatches. Writing in the Wall Street Journal, one analyst argued that smartwatches performed several functions faster or more conveniently than smartphones. He concluded, "Billions of consumers who own a smartphone are likely to consider purchasing a smartwatch." Given these different evaluations, it wasn't surprising that forecasts of sales of the Apple Watch during its first year varied widely from 8 million to 41 million.

In the end, as with most new products, the success of smartwatches depends on whether consumers see them as filling a need that other products don't meet. In other words, the less close a substitute consumers believe smartwatches to be for smartphones, the more likely they are to buy a smartwatch.

Sources: Joshua Topolsky, "Apple Watch Review: You'll Want One, but You Don't Need One," bloomberg.com, April 8, 2015; "The Time Machine," *Economist*, March 9, 2015; and Daniel Matte and Kevin McCullagh, "Will Smartwatches Be a Hit?" Wall Street Journal, May 10, 2015.

Your Turn: Test your understanding by doing related problem 1.12 on page 101 at the end of this chapter.



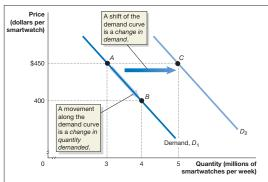
Is the smartwatch a hot new musthave gadget, even for people who already own a smartphone?

MyEconLab Study Plan

Graphs and Summary Tables

Graphs are an indispensable part of a principles of economics course but are a major stumbling block for many students. Every chapter except Chapter 1 includes end-of-chapter problems that require students to draw, read, and interpret graphs. Interactive graphing exercises appear on the book's supporting Web site. We use four devices to help students read and interpret graphs:

- 1. Detailed captions
- 2. Boxed notes
- 3. Color-coded curves
- **4.** Summary tables with graphs (see pages 80, 85, and 830 for examples)

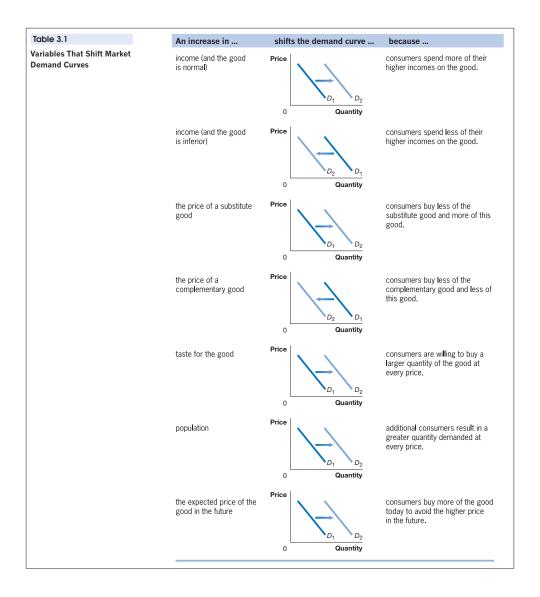


MyEconLab Animation

Figure 3.3

A Change in Demand versus a Change in Quantity Demanded

If the price of smartwatches falls from \$450 to \$400, the result will be a movement along the demand curve from point A to point B-an increase in quantity demanded from 3 million to 4 million. If consumers' incomes increase, or if another factor changes that makes consumers want more of the product at every price, the demand curve will shift to the right—an increase in demand. In this case, the increase in demand. In this case, the increase in demand from D_1 to D_2 causes the quantity of smartwatches demanded at a price of \$450 to increase from 3 million at point A to 5 million at point C.



Review Questions and Problems and Applications— Grouped by Learning Objective to Improve Assessment

All end-of-chapter material—Summary, Review Questions, and Problems and Applications—is grouped under learning objectives. The goals of this organization are to make it easier for instructors to assign problems based on learning objectives, both in the book and in MyEconLab, and to help students efficiently review material that they find difficult. If students have difficulty with a particular learning objective, an instructor can easily identify which end-of-chapter questions and problems support that objective and assign them as homework or discuss them in class. Every exercise in a chapter's Problems and Applications section is available in MyEconLab. Using MyEconLab, students can complete these and many other exercises online, get tutorial help, and receive instant feedback and assistance on exercises they answer incorrectly. Also, student learning will be enhanced by having the summary material and problems grouped together by learning objective, which will allow them to focus on the parts of the chapter they find most challenging. Each major section of the chapter, paired with a learning objective, has at least two review questions and three problems.

As in the previous editions, we include one or more end-of-chapter problems that test students' understanding of the content presented in the *Solved Problem*, *Making the Connection*, and *Don't Let This Happen to You* special features in the chapter. Instructors can cover a

feature in class and assign the corresponding problem for homework. The Test Item Files also include test questions that pertain to these special features.

Real-Time Data Exercises

Select chapters end with at least two *Real-Time Data Exercises* that help students become familiar with a key data source, learn how to locate data, and develop skills in interpreting data. *Real-Time Data Analysis* (*RTDA*) *Exercises*, marked with , allow students and instructors to use the very latest data from FRED.

Integrated Supplements

The authors and Pearson Education/Prentice Hall have worked together to integrate the text, print, and media resources to make teaching and learning easier.

MyEconLab

MyEconLab is a unique online course management, testing, and tutorial resource.

For the Instructor

Instructors can choose how much or how little time to spend setting up and using MyEcon-Lab. Here is a snapshot of what instructors are saying about MyEconLab:

MyEconLab offers [students] a way to practice every week. They receive immediate feedback and a feeling of personal attention. As a result, my teaching has become more targeted and efficient.—Kelly Blanchard, Purdue University

Students tell me that offering them MyEconLab is almost like offering them individual tutors.—Jefferson Edwards, Cypress Fairbanks College

MyEconLab's eText is great—particularly in that it helps offset the skyrocketing cost of textbooks. Naturally, students love that.—Doug Gehrke, Moraine Valley Community College

Each chapter contains two preloaded exercise sets that can be used to build an individualized study plan for each student. These study plan exercises contain tutorial resources, including instant feedback, links to the appropriate learning objective in the eText, pop-up definitions from the text, and step-by-step guided solutions, where appropriate. After the initial setup of the course by the instructor, student use of these materials requires no further instructor setup. The online grade book records each student's performance and time spent on the tests and study plan and generates reports by student or chapter.

Alternatively, instructors can fully customize MyEconLab to match their course exactly, including reading assignments, homework assignments, video assignments, current news assignments, and quizzes and tests. Assignable resources include:

- Preloaded exercise assignments sets for each chapter include the student tutorial resources mentioned earlier.
- Preloaded quizzes for each chapter are unique to the text and not repeated in the study plan or homework exercise sets.
- Study plan problems are similar to the end-of-chapter problems and numbered exactly
 as in the book to make assigning homework easier.
- Real-Time Data Analysis Exercises, marked with, allow students and instructors to use
 the very latest data from FRED. By completing the exercises, students become familiar

- with a key data source, learn how to locate data, and develop skills in interpreting data. In the eText available in MyEconLab, select figures labeled MyEconLab Real-Time Data allow students to display a pop-up graph updated with real-time data from FRED.
- Current News Exercises provide a turnkey way to assign gradable news-based exercises in MyEconLab. Each week, Pearson scours the news, finds a current microeconomics article and a current macroeconomics article, creates exercises around these news articles, and adds them to MyEconLab. Assigning and grading current news-based exercises that deal with the latest micro and macro events and policy issues has never been more convenient.
- Experiments in MyEconLab provide a fun and engaging way to promote active learning and
 mastery of important economic concepts. Pearson's Experiments program is flexible,
 easy-to-assign, auto-graded, and available in Single and Multiplayer versions. Singleplayer experiments allow your students to play against virtual players from anywhere
 at any time, as long as they have an Internet connection. Multiplayer experiments allow
 you to assign and manage a real-time experiment with your class. Pre- and post-questions for each experiment are available for assignment in MyEconLab. For a complete
 list of available experiments, visit www.myeconlab.com.
- Test Item File questions allow you to assign quizzes or homework that look just like your exams.
- Econ Exercise Builder allows you to build customized exercises. Exercises include multiple-choice, graph drawing, and free-response items, many of which are generated algorithmically so that each time a student works them, a different variation is presented. MyEconLab grades every problem type except essays—even problems with graphs. When working homework exercises, students receive immediate feedback, with links to additional learning tools.

Customization and Communication

MyEconLab in MyLab/Mastering provides additional optional customization and communication tools. Instructors who teach distance-learning courses or very large lecture sections find the MyLab/Mastering format useful because they can upload course documents and assignments, customize the order of chapters, and use communication features such as Document Sharing, Chat, ClassLive, and Discussion Board.

For the Student

MyEconLab puts students in control of their learning through a collection of testing, practice, and study tools tied to the online, interactive version of the textbook and other media resources. Here is a snapshot of what students are saying about MyEconLab:

It was very useful because it had EVERYTHING, from practice exams to exercises to reading. Very helpful.—student, Northern Illinois University

I would recommend taking the quizzes on MyEconLab because it gives you a true account of whether or not you understand the material.—student, Montana Tech

It made me look through the book to find answers, so I did more reading.—student, Northern Illinois University

Students can study on their own or can complete assignments created by their instructor. In MyEconLab's structured environment, students practice what they learn, test their understanding, and pursue a personalized study plan generated from their performance on sample tests and from quizzes created by their instructors. In Homework or Study Plan mode, students have access to a wealth of tutorial features, including:

- Instant feedback on exercises that helps students understand and apply the concepts
- Links to the eText to promote reading of the text just when the student needs to revisit a concept or an explanation

- Step-by-step guided solutions that force students to break down a problem in much the same way an instructor would do during office hours
- Pop-up key term definitions from the eText to help students master the vocabulary of economics
- A graphing tool that is integrated into the various exercises to enable students to build and manipulate graphs to better understand how concepts, numbers, and graphs connect

Additional MyEconLab Tools

MyEconLab includes the following additional features:

- **Enhanced eText.** Students actively read and learn, and with more engagement than ever before, through embedded and auto-graded practice, real-time data-graph updates, animations, author videos, and more.
- Print upgrade. For students who wish to complete assignments in MyEconLab but read in print, Pearson offers registered MyEconLab users a loose-leaf version of the print text at a significant discount.
- **Glossary flashcards.** Every key term is available as a flashcard, allowing students to quiz themselves on vocabulary from one or more chapters at a time.

MyEconLab content has been created through the efforts of Chris Annala, State University of New York—Geneseo; Charles Baum, Middle Tennessee State University; Peggy Dalton, Frostburg State University; Carol Dole, Jacksonville University; David Foti, Lone Star College; Sarah Ghosh, University of Scranton; Satyajit Ghosh, University of Scranton; Melissa Honig, Pearson Education; Woo Jung, University of Colorado; Courtney Kamauf, Pearson Education; Chris Kauffman, University of Tennessee—Knoxville; Russell Kellogg, University of Colorado—Denver; Noel Lotz, Pearson Education; Katherine McCann, University of Delaware; Daniel Mizak, Frostburg State University; Christine Polek, University of Massachusetts—Boston; Mark Scanlan, Stephen F. Austin State University; Leonie L. Stone, State University of New York—Geneseo; and Bert G. Wheeler, Cedarville University.

Other Resources for the Instructor

Instructor's Manuals

Edward Scahill of the University of Scranton prepared the *Instructor's Manual* for *Microeconomics* and for *Macroeconomics*. The *Instructor's Manuals* include chapter-by-chapter summaries, learning objectives, extended examples and class exercises, teaching outlines incorporating key terms and definitions, teaching tips, topics for class discussion, new *Solved Problems*, new *Making the Connection* features, and solutions to all review questions, problems, and real-time data exercises in the book. The *Instructor's Manuals* are available in print and for download from the Instructor's Resource Center (www.pearsonhighered.com/hubbard). The solutions to the end-of-chapter review questions and problems were prepared by the authors and Edward Scahill of the University of Scranton.

Two Test Item Files

Randy Methenitis of Richland College prepared Test Item Files for *Microeconomics* and for *Macroeconomics*. Each Test Item File includes 4,000 multiple-choice, true/false, short-answer, and graphing questions. There are questions to support each key feature in the book. The Test Item Files are available in print and for download from the Instructor's Resource Center (www.pearsonhighered.com/hubbard). Test questions are annotated with the following information:

- **Difficulty**—1 for straight recall, 2 for some analysis, 3 for complex analysis
- **Type**—multiple-choice, true/false, short-answer, essay

- **Topic**—the term or concept the question supports
- Learning outcome
- **AACSB** (see the description that follows)
- **Page number** in the text
- Special feature in the main book—chapter-opening business example, Economics in Your Life, Solved Problem, Making the Connection, and Don't Let This Happen to You



The Association to Advance Collegiate Schools of Business (AACSB)

The Test Item File author has connected select questions to the general knowledge and skill guidelines found in the AACSB Assurance of Learning Standards.

What Is the AACSB?

The AACSB is a not-for-profit corporation of educational institutions, corporations, and other organizations devoted to the promotion and improvement of higher education in business administration and accounting. A collegiate institution offering degrees in business administration or accounting may volunteer for AACSB accreditation review. The AACSB makes initial accreditation decisions and conducts periodic reviews to promote continuous quality improvement in management education. Pearson Education is a proud member of the AACSB and is pleased to provide advice to help you apply AACSB Assurance of Learning Standards.

What Are AACSB Assurance of Learning Standards?

One of the criteria for AACSB accreditation is the quality of curricula. Although no specific courses are required, the AACSB expects a curriculum to include learning experiences in the following categories of Assurance of Learning Standards:

- Written and Oral Communication
- Ethical Understanding and Reasoning
- · Analytical Thinking Skills
- Information Technology
- Diverse and Multicultural Work
- Reflective Thinking
- Application of Knowledge

Questions that test skills relevant to these standards are tagged with the appropriate standard. For example, a question testing the moral questions associated with externalities would receive the Ethical Understanding and Reasoning tag.

How Can Instructors Use the AACSB Tags?

Tagged questions help you measure whether students are grasping the course content that aligns with the AACSB guidelines noted earlier. This in turn may suggest enrichment activities or other educational experiences to help students achieve these skills.

TestGen

The computerized TestGen package allows instructors to customize, save, and generate classroom tests. The test program permits instructors to edit, add, or delete questions from the Test Item Files; analyze test results; and organize a database of tests and student results. This software allows for extensive flexibility and ease of use. It provides many options for organizing and displaying tests, along with search and sort features. The software and the Test Item Files can be downloaded from the Instructor's Resource Center (www.pearsonhighered.com/hubbard).

PowerPoint Lecture Presentation

Three sets of PowerPoint slides, prepared by Paul Holmes of Ashland University, are available:

- 1. A comprehensive set of PowerPoint slides can be used by instructors for class presentations or by students for lecture preview or review. These slides include all the graphs, tables, and equations in the textbook. Two versions are available—step-by-step mode, in which you can build graphs as you would on a blackboard, and automated mode, in which you use a single click per slide.
- **2.** A comprehensive set of PowerPoint slides have Classroom Response Systems (CRS) questions built in so that instructors can incorporate CRS "clickers" into their classroom lectures. Instructors can download these PowerPoint presentations from the Instructor's Resource Center (www.pearsonhighered.com/hubbard).
- **3.** A student version of the PowerPoint slides is available as .pdf files. This version allows students to print the slides and bring them to class for note taking. Instructors can download these PowerPoint presentations from the Instructor's Resource Center (www.pearsonhighered.com/hubbard).

Learning Catalytics

Learning Catalytics is a "bring your own device" Web-based student engagement, assessment, and classroom intelligence system. This system generates classroom discussion, guides lectures, and promotes peer-to-peer learning with real-time analytics. Students can use any device to interact in the classroom, engage with content, and even draw and share graphs.

To learn more, ask your local Pearson representative or visit www.learningcatalytics.com.

Digital Interactives

Focused on a single core topic and organized in progressive levels, each interactive immerses students in an assignable and auto-graded activity. Digital Interactives are also engaging lecture tools for traditional, online, and hybrid courses, many incorporating real-time data, data displays, and analysis tools for rich classroom discussions.

Other Resources for the Student

In addition to MyEconLab, Pearson provides the following resources.

Dynamic Study Modules

With a focus on key topics, these modules work by continuously assessing student performance and activity in real time and, using data and analytics, provide personalized content to reinforce concepts that target each student's particular strengths and weaknesses.

PowerPoint Slides

For student use as a study aid or note-taking guide, PowerPoint slides, prepared by Paul Holmes of Ashland University, can be downloaded from MyEconLab or the Instructor's Resource Center and made available to students. The slides include:

- All graphs, tables, and equations in the text
- Figures in step-by-step mode and automated modes, using a single click per graph curve
- End-of-chapter key terms with hyperlinks to relevant slides

Accuracy Review Board and Reviewers

The guidance and recommendations of the following instructors helped us develop the revision plans for the sixth edition and the supplements package. While we could not incorporate every suggestion from every consultant board member, reviewer, or accuracy checker, we do thank each and every one of you and acknowledge that your feedback was indispensable in developing this text. We greatly appreciate your assistance in making this the best text it could be; you have helped teach a whole new generation of students about the exciting world of economics.

Accuracy Review Board

Our accuracy checkers did a particularly painstaking and thorough job of helping us proof the graphs, equations, and features of the text and supplements. We are grateful for their time and commitment:

Fatma Abdel-Raouf, Goldey-Beacom College Clare Battista, California Polytechnic State University Doris Bennett, Jacksonville State University Harry Ellis, University of North Texas Robert Gillette, University of Kentucky Edward T. Gullason, formerly, Dowling College Anthony Gyapong, Pennsylvania State University— Abington Randy Methenitis, Richland College Brian Rosario, University of California—Davis Edward Scahill, University of Scranton

Reviewers

The guidance and thoughtful recommendations of many instructors helped us develop and implement a revision plan that improved the book's content, enhanced the figures, and strengthened the assessment features. We extend special thanks to Edward Scahill of the University of Scranton for helping us revise the chapter openers and the solutions to the end-of-chapter questions and problems, to Randy Methenitis of Richland College for helping us revise the *An Inside Look* feature in Chapters 1–4, and to Fernando Quijano for creating all the figures in the book and supplements. We are grateful for the comments and many helpful suggestions received from the following reviewers:

Sindy Abadie, Southwest Tennessee Community College Olugbenga Ajilore, The University of Toledo Robert Berman, American University Benjamin Blair, Columbus State University William Browning, Florida Gulf Coast University Eliane P. Catilina, Graduate School USA Lisa Citron, Cascadia College Erik Craft, University of Richmond Eva Dziadula, University of Notre Dame Christi Esquivel, Navarro College Mary Flannery, University of Notre Dame Alan S. Fudge, Linn-Benton Community College Ward Hooker, Central Community College Michael Jones, University of Cincinnati Janice Kinghorn, Miami University Tom Lehman, Indiana Wesleyan University Svitlana Maksymenko, University of Pittsburgh Robin S. McCutcheon, Marshall University College of **Business**

Charles Meyrick, Housatonic Community College
Victoria Willis-Miller, Piedmont Technical College
Fola Odebunmi, Cypress College
Sheri Perez, College of Southern Nevada
Mehul Rangwala, University of Phoenix
Nicole L. Cornell Sadowski, York College of Pennsylvania
Edward Scahill, University of Scranton
Richard Lee Slotkin, Pasadena City College
Ralph Sonenshine, American University
Laura Storino, Rowan University
John Tommasi, University of Massachusetts-Lowell
Christopher Westley, Jacksonville State University
Mark Witte, Northwestern University

Previous Edition Class Testers, Accuracy Reviewers, and Consultants

Class Testers

We are grateful to both the instructors who class-tested manuscript of the first edition and their students for providing useful recommendations on how to make chapters more interesting, relevant, and comprehensive:

Charles A. Bennett, Gannon University

Anne E. Bresnock, University of California–Los Angeles, and California State Polytechnic University–Pomona

Linda Childs-Leatherbury, Lincoln University,

Pennsylvania

John Eastwood, Northern Arizona University

David Eaton, Murray State University

Paul Elgatian, St. Ambrose University

Patricia A. Freeman, Jackson State University

Robert Godby, University of Wyoming

Frank Gunter, Lehigh University

Ahmed Ispahani, University of LaVerne

Brendan Kennelly, Lehigh University and National

University of Ireland-Galway

Ernest Massie, Franklin University

Carol McDonough, University of Massachusetts-Lowell

Shah Mehrabi, Montgomery College

Sharon Ryan, University of Missouri-Columbia

Bruce G. Webb, Gordon College

Madelyn Young, Converse College

Susan Zumas, Lehigh University

Accuracy Review Boards

We are grateful to the following accuracy checkers of the previous editions for their hard work on the book and supplements:

Fatma Abdel-Raouf, Goldey-Beacom College

Anne Alexander, University of Wyoming

Mohammad Bajwa, Northampton Community College

Cynthia Bansak, St. Lawrence University

Hamid Bastin, Shippensburg University

Kelly Hunt Blanchard, Purdue University

Don Bumpass, Sam Houston State University

Charles Callahan III, State University of New York–Brockport

Mark S. Chester, Reading Area Community College

Kenny Christianson, Binghamton University

Ishita Edwards, Oxnard College

Harold Elder, University of Alabama

Harry Ellis, University of North Texas

Can Erbil, Brandeis University

Marc Fusaro, Arkansas Tech University

Sarah Ghosh, University of Scranton

Robert Gillette, University of Kentucky

Maria Giuili, Diablo Valley College

Mark Gius, Quinnipiac University

Robert Godby, University of Wyoming

William L. Goffe, Pennsylvania State University

Anthony Gyapong, Pennsylvania State University— Abington

Travis Hayes, University of Tennessee-Chattanooga

Carol Hogan, University of Michigan–Dearborn

Anisul M. Islam, University of Houston-Downtown

Aaron Jackson, Bentley College

Nancy Jianakoplos, Colorado State University

Thomas C. Kinnaman, Bucknell University

Mary K. Knudson, University of Iowa

Faik A. Koray, Louisiana State University

Stephan Kroll, California State University-Sacramento

Tony Lima, California State University–East Bay

Randy Methenitis, Richland College

Normal C. Miller, Miami University

David Mitch, University of Maryland-Baltimore County

James A. Moreno, Blinn College

Michael Potepan, San Francisco State University

Mary L. Pranzo, California State University-Fresno

Fernando Quijano, Dickinson State University

Matthew Rafferty, Quinnipiac University

Ratha Ramoo, Diablo Valley College

Jeff Reynolds, Northern Illinois University

Brian Rosario, University of California–Davis

Joseph M. Santos, South Dakota State University

Edward Scahill, University of Scranton

Mark V. Siegler, California State University-Sacramento

Rachel Small, University of Colorado-Boulder

Stephen Smith, Bakersfield College

Rajeev Sooreea, Pennsylvania State University-Altoona

Rebecca Stein, University of Pennsylvania

Ed Steinberg, New York University

Michael Stone, Quinnipiac University

Arlena Sullivan, Jones County Junior College

Wendine Thompson-Dawson, University of Utah

Julianne Treme, University of North Carolina-

Wilmington

Robert Whaples, Wake Forest University

Consultant Boards

We received guidance from a dedicated consultant board during the development of the previous editions at several critical

junctures. We relied on the board for input on content, figure treatment, and design:

Kate Antonovics, University of California-San Diego

Robert Beekman, University of Tampa

Valerie Bencivenga, University of Texas-Austin

Kelly Blanchard, Purdue University

Susan Dadres, Southern Methodist University

Harry Ellis, Jr., University of North Texas

Sherman T. Folland, Oakland University

Robert Gillette, University of Kentucky

Robert Godby, University of Wyoming

William L. Goffe, Pennsylvania State University

Jane S. Himarios, University of Texas-Arlington

Donn M. Johnson, Quinnipiac University

Mark Karscig, Central Missouri State University

Jenny Minier, University of Kentucky

David Mitch, University of Maryland-Baltimore County

Nicholas Noble, Miami University

Michael Potepan, San Francisco State University

Matthew Rafferty, Quinnipiac University

Helen Roberts, University of Illinois-Chicago

Robert Rosenman, Washington State University

Joseph M. Santos, South Dakota State University

Stephen Snyder, University of Pittsburgh

Martin C. Spechler, Indiana University-Purdue

University Indianapolis

Robert Whaples, Wake Forest University

Jonathan B. Wight, University of Richmond

Reviewers

The guidance and recommendations of the following instructors helped us shape the previous editions.

ALABAMA

William P. Aldridge, University of Alabama Doris Bennett, Jacksonville State University

Harold W. Elder, University of Alabama-Tuscaloosa

Wanda Hudson, Alabama Southern Community College

Keith D. Malone, University of North Alabama

Edward Merkel, Troy University

James L. Swofford, University of Southern Alabama

ARIZONA

Doug Conway, Mesa Community College

John Eastwood, Northern Arizona University

Price Fishback, University of Arizona

Anne Williams, Gateway Community College

ARKANSAS

Jerry Crawford, Arkansas State University

Marc Fusaro, Arkansas Tech University

Randall Kesselring, Arkansas State University

Dan Marburger, Arkansas State University

CALIFORNIA

Shawn Abbott, College of the Siskiyous Renatte Adler, San Diego State University Ercument Aksoy, Los Angeles Valley College

Maneeza Aminy, Golden Gate University

Kate Antonovics, University of California-San Diego

Becca Arnold, Mesa College

Asatar Bair, City College of San Francisco

Diana Bajrami, College of Alameda

Robert Bise, Orange Coast Community College

Victor Brajer, California State University–Fullerton

Anne E. Bresnock, University of California-Los Angeles, and California State Polytechnic University-Pomona

David Brownstone, University of California-Irvine

Maureen Burton, California State Polytechnic University-Pomona

Annette Chamberlin, National College

Anoshua Chaudhuri, San Francisco State University

James G. Devine, Loyola Marymount University

Jose Esteban, Palomar College

Roger Frantz, San Diego State University

Craig Gallet, California State University-Sacramento

Andrew Gill, California State University-Fullerton

Maria Giuili, Diablo Valley College

Julie Gonzalez, University of California-Santa Cruz

Lisa Grobar, California State University-Long Beach

Steve Hamilton, California State University-Fullerton

Dewey Heinsma, Mt. San Jacinto Community College

Jessica Howell, California State University-Sacramento

Greg Hunter, California State University-Pomona

John Ifcher, Santa Clara University

Ahmed Ispahani, University of LaVerne

George A. Jouganatos, California State University-Sacramento

Jonathan Kaplan, California State University-Sacramento

Leland Kempe, California State University-Fresno

Philip King, San Francisco State University

Lori Kletzer, University of California, Santa Cruz

Stephan Kroll, California State University-Sacramento

David Lang, California State University-Sacramento

Carsten Lange, California State Polytechnic University-Pomona

Don Leet, California State University-Fresno

Rose LeMont, Modesto Junior College

Tony Lima, California State University-East Bay

Solina Lindahl, California Polytechnic State University-San Luis Obispo

Roger Mack, DeAnza College

Michael Marlow, California Polytechnic State University

Kristen Monaco, California State University-Long Beach

W. Douglas Morgan, University of California, Santa Barbara

Nivedita Mukherji, Oakland University

Solomon Namala, Cerritos College

Andrew Narwold, University of San Diego

Hanna Paulson, West Los Angeles College

Joseph M. Pogodzinksi, San Jose State University

Michael J. Potepan, San Francisco State University
Mary L. Pranzo, California State University–Fresno
Sasha Radisich, Glendale Community College
Ratha Ramoo, Diablo Valley College
Scott J. Sambucci, California State University–East Bay
Ariane Schauer, Marymount College
Frederica Shockley, California State University–Chico
Mark Siegler, California State University–Sacramento
Jonathan Silberman, Oakland University
Lisa Simon, California Polytechnic State University–San
Louis Obispo

Stephen Smith, Bakersfield College Rodney B. Swanson, University of California–Los Angeles

Martha Stuffler, Irvine Valley College Lea Templer, College of the Canyons Kristin A. Van Gaasbeck, California State University— Sacramento

Va Nee Van Vleck, California State University—Fresno Michael Visser, Sonoma State University Steven Yamarik, California State University—Long Beach Guy Yamashiro, California State University—Long Beach Kevin Young, Diablo Valley College Anthony Zambelli, Cuyamaca College

COLORADO

Mohammed Akacem, Metropolitan State College of Denver

Rhonda Corman, University of Northern Colorado
Dale DeBoer, University of Colorado—Colorado Springs
Debbie Evercloud, University of Colorado—Denver
Karen Gebhardt, Colorado State University
Scott Houser, Colorado School of Mines
Murat Iyigun, University of Colorado at Boulder
Nancy Jianakoplos, Colorado State University
Jay Kaplan, University of Colorado—Boulder
William G. Mertens, University of Colorado—Boulder
Rachael Small, University of Colorado—Boulder
Stephen Weiler, Colorado State University

CONNECTICUT

Christopher P. Ball, Quinnipiac University
Mark Gius, Quinnipiac University
Mark Jablonowski, University of Hartford
Donn M. Johnson, Quinnipiac University
Robert Martel, University of Connecticut
Judith Mills, Southern Connecticut State University
Matthew Rafferty, Quinnipiac University
Christian Zimmermann, University of Connecticut

DELAWARE

Fatma Abdel-Raouf, Goldey-Beacom College Ali Ataiifar, Delaware County Community College Andrew T. Hill, University of Delaware

FLORIDA

Frank Albritton, Seminole State College Herman Baine, Broward Community College

Robert L. Beekman, University of Tampa Eric P. Chiang, Florida Atlantic University Martine Duchatelet, Barry University Hadley Hartman, Santa Fe Community College Richard Hawkins, University of West Florida Brad Kamp, University of South Florida Brian Kench, University of Tampa Carrie B. Kerekes, Florida Gulf Coast University Thomas McCaleb, Florida State University Barbara A. Moore, University of Central Florida Augustine Nelson, University of Miami Jamie Ortiz, Florida Atlantic University Deborah Paige, Santa Fe Community College Robert Pennington, University of Central Florida Bob Potter, University of Central Florida Jerry Schwartz, Broward Community College-North William Stronge, Florida Atlantic University Nora Underwood, University of Central Florida Zhiguang Wang, Florida International University Joan Wiggenhorn, Barry University

GEORGIA

Greg Brock, Georgia Southern University
Donna Fisher, Georgia Southern University
Shelby Frost, Georgia State University
John King, Georgia Southern University
Constantin Ogloblin, Georgia Southern University
Dr. Greg Okoro, Georgia Perimeter College—Clarkston
Michael Reksulak, Georgia Southern University
Bill Yang, Georgia Southern University

IDAHC

Cynthia Hill, Idaho State University Don Holley, Boise State University Tesa Stegner, Idaho State University

ILLINOIS

Teshome Abebe, Eastern Illinois University Ali Akarca, University of Illinois-Chicago Zsolt Becsi, Southern Illinois University-Carbondale James Bruehler, Eastern Illinois University Louis Cain, Loyola University and Northwestern University

Rosa Lea Danielson, College of DuPage
Kevin Dunagan, Oakton Community College
Scott Gilbert, Southern Illinois University
Rajeev K. Goel, Illinois State University
David Gordon, Illinois Valley Community College
Alan Grant, Eastern Illinois University
Rik Hafer, Southern Illinois University—Edwardsville
Alice Melkumian, Western Illinois University
Christopher Mushrush, Illinois State University
Jeff Reynolds, Northern Illinois University
Helen Roberts, University of Illinois—Chicago
Thomas R. Sadler, Western Illinois University
Eric Schulz, Northwestern University
Dennis Shannon, Southwestern Illinois College

Charles Sicotte, Rock Valley Community College Neil T. Skaggs, Illinois State University Kevin Sylwester, Southern Illinois University— Carbondale

Wendine Thompson-Dawson, Monmouth College Tara Westerhold, Western Illinois University Mark Witte, Northwestern University Laurie Wolff, Southern Illinois University—Carbondale Paula Worthington, Northwestern University

INDIANA

Kelly Blanchard, Purdue University
Cecil Bohanon, Ball State University
Kirk Doran, University of Notre Dame
Thomas Gresik, University of Notre Dame
Robert B. Harris, Indiana University—Purdu

Robert B. Harris, Indiana University—Purdue University Indianapolis

Fred Herschede, Indiana University—South Bend Abraham Mathew, Indiana University—Purdue University Indianapolis

John Pomery, Purdue University
Curtis Price, University of Southern Indiana
Rob Rude, Ivy Tech Community College
James K. Self, Indiana University–Bloomington
Esther-Mirjam Sent, University of Notre Dame
Virginia Shingleton, Valparaiso University
Martin C. Spechler, Indiana University–Purdue
University Indianapolis

Arun K. Srinivasan, Indiana University–Southeast Campus Geetha Suresh, Purdue University

IOWA

Terry Alexander, Iowa State University
Paul Elgatian, St. Ambrose University
Jennifer Fuhrman, University of Iowa
Ken McCormick, University of Northern Iowa
Andy Schuchart, Iowa Central Community College
John Solow, University of Iowa
Jonathan Warner, Dordt College

KANSAS

Guatam Bhattacharya, University of Kansas Amanda Freeman, Kansas State University Dipak Ghosh, Emporia State University Alan Grant, Baker University Wayne Oberle, St. Ambrose University Jodi Messer Pelkowski, Wichita State University Martin Perline, Wichita State University Joel Potter, Kansas State University Joshua Rosenbloom, University of Kansas Shane Sanders, Kansas State University Dosse Toulaboe, Fort Hays State University Bhavneet Walia, Kansas State University

KENTUCKY

Tom Cate, Northern Kentucky University Nan-Ting Chou, University of Louisville David Eaton, Murray State University Ann Eike, University of Kentucky
Robert Gillette, University of Kentucky
Barry Haworth, University of Louisville
Gail Hoyt, University of Kentucky
Donna Ingram, Eastern Kentucky University
Waithaka Iraki, Kentucky State University
Hak Youn Kim, Western Kentucky University
Martin Milkman, Murray State University
Jenny Minier, University of Kentucky
David Shideler, Murray State University
John Vahaly, University of Louisville

LOUISIANA

Lara Gardner, Southeastern Louisiana University
Jay Johnson, Southeastern Louisiana University
Faik Koray, Louisiana State University
Paul Nelson, University of Louisiana—Monroe
Sung Chul No, Southern University and A&M College
Tammy Parker, University of Louisiana—Monroe
Wesley A. Payne, Delgado Community College
Nancy Rumore, University of Louisiana at Lafayette

MARYLAND

Carey Borkoski, Anne Arundel Community College Kathleen A. Carroll, University of Maryland–Baltimore County

Jill Caviglia-Harris, Salisbury University
Dustin Chambers, Salisbury University
Karl Einolf, Mount Saint Mary's University
Marsha Goldfarb, University of Maryland—Baltimore City
Bruce Madariaga, Montgomery College
Shah Mehrabi, Montgomery College
Gretchen Mester, Anne Arundel Community College
David Mitch, University of Maryland—Baltimore County
John Neri, University of Maryland
Henry Terrell, University of Maryland

MASSACHUSETTS

William L. Casey, Jr., Babson College Arthur Schiller Casimir, Western New England College Michael Enz, Western New England College Can Erbil, Brandeis University Lou Foglia, Suffolk University Gerald Friedman, University of Massachusetts Todd Idson, Boston University Aaron Jackson, Bentley College Russell A. Janis, University of Massachusetts-Amherst Anthony Laramie, Merrimack College Carol McDonough, University of Massachusetts-Lowell William O'Brien, Worcester State College Ahmad Saranjam, Bridgewater State College Howard Shore, Bentley College Janet Thomas, Bentley College Gregory H. Wassall, Northeastern University Bruce G. Webb, Gordon College Gilbert Wolpe, Newbury College

Jay Zagorsky, Boston University

MICHIGAN

Eric Beckman, Delta College Jared Boyd, Henry Ford Community College Victor Claar, Hope College Dr. Sonia Dalmia, Grand Valley State University Daniel Giedeman, Grand Valley State University Allen C. Goodman, Wayne State University Steven Hayworth, Eastern Michigan University Gregg Heidebrink, Washtenaw Community College Carol Hogan, University of Michigan–Dearborn Marek Kolar, Delta College Susan J. Linz, Michigan State University James Luke, Lansing Community College Ilir Miteza, University of Michigan-Dearborn John Nader, Grand Valley State University Norman P. Obst, Michigan State University Laudo M. Ogura, Grand Valley State University Robert J. Rossana, Wayne State University Michael J. Ryan, Western Michigan University Charles A. Stull, Kalamazoo College Michael J. Twomey, University of Michigan-Dearborn Mark Wheeler, Western Michigan University Wendy Wysocki, Monroe County Community College

MINNESOTA

Mary Edwards, Saint Cloud State University Phillip J. Grossman, Saint Cloud State University Monica Hartman, University of St. Thomas Matthew Hyle, Winona State University David J. O'Hara, Metropolitan State University— Minneapolis

Kwang Woo (Ken) Park, Minnesota State University— Mankato

Artatrana Ratha, Saint Cloud State University Ken Rebeck, Saint Cloud State University Katherine Schmeiser, University of Minnesota

MISSISSIPPI

Becky Campbell, Mississippi State University Randall Campbell, Mississippi State University Patricia A. Freeman, Jackson State University Arlena Sullivan, Jones County Junior College

MISSOURI

Chris Azevedo, University of Central Missouri
Ariel Belasen, Saint Louis University
Catherine Chambers, University of Central Missouri
Paul Chambers, University of Central Missouri
Kermit Clay, Ozarks Technical Community College
Ben Collier, Northwest Missouri State University
John R. Crooker, University of Central Missouri
Jo Durr, Southwest Missouri State University
Julie H. Gallaway, Southwest Missouri State University
Terrel Gallaway, Southwest Missouri State University
Mark Karscig, Central Missouri State University
Nicholas D. Peppes, Saint Louis Community College—
Forest Park

Steven T. Petty, College of the Ozarks Sharon Ryan, University of Missouri–Columbia Ben Young, University of Missouri–Kansas City

MONTANA

Agnieszka Bielinska-Kwapisz, Montana State University– Bozeman

Jeff Bookwalter, University of Montana-Missoula

NEBRASKA

John Dogbey, University of Nebraska–Omaha Allan Jenkins, University of Nebraska–Kearney James Knudsen, Creighton University Craig MacPhee, University of Nebraska–Lincoln Kim Sosin, University of Nebraska–Omaha Mark E. Wohar, University of Nebraska–Omaha

NEVADA

Michael H. Lampert, Truckee Meadows Community College

Bernard Malamud, University of Nevada–Las Vegas Bill Robinson, University of Nevada–Las Vegas

NEW HAMPSHIRE

Evelyn Gick, Dartmouth College Neil Niman, University of New Hampshire

NEW JERSEY

Len Anyanwu, Union County College Maharuk Bhiladwalla, Rutgers University–New Brunswick

Giuliana Campanelli-Andreopoulos, William Paterson University

Gary Gigliotti, Rutgers University—New Brunswick John Graham, Rutgers University—Newark Berch Haroian, William Paterson University Paul Harris, Camden County College Jeff Rubin, Rutgers University Henry Ryder, Gloucester County College Donna Thompson, Brookdale Community College

NEW MEXICO

Donald Coes, University of New Mexico Kate Krause, University of New Mexico Curt Shepherd, University of New Mexico

NEW YORK

Seemi Ahmad, Dutchess Community College Chris Annala, State University of New York–Geneseo Erol Balkan, Hamilton College John Bockino, Suffolk County Community College– Ammerman

Charles Callahan III, State University of New York—Brockport

Michael Carew, Baruch College Sean Corcoran New York Unive

Sean Corcoran, New York University

Ranjit S. Dighe, City University of New York–Bronx Community College

Debra Dwyer, Stony Brook University

Glenn Gerstner, Saint John's University—Queens Susan Glanz, Saint John's University—Queens Wayne A. Grove, LeMoyne College
Nancy Howe, Hudson Valley Community College
Christopher Inya, Monroe Community College
Ghassan Karam, Pace University
Clifford Kern, State University of New York—Binghamton
Mary Lesser, Iona College
Anna Musatti, Columbia University
Theodore Muzio, St. John's University, New York
Emre Ozsoz, Fashion Institute of Technology
Howard Ross, Baruch College
Ed Steinberg, New York University
Leonie Stone, State University of New York—Geneseo
Ganti Subrahmanyam, University of Buffalo
Jogindar S. Uppal, State University of New York—Albany
Susan Wolcott, Binghamton University

NORTH CAROLINA

Rita Balaban, University of North Carolina Otilia Boldea, North Carolina State University Robert Burrus, University of North Carolina— Wilmington

Lee A. Craig, North Carolina State University Alexander Deshkovski, North Carolina Central University

Kathleen Dorsainvil, Winston–Salem State University Lydia Gan, School of Business, University of North Carolina–Pembroke

Michael Goode, Central Piedmont Community College Salih Hakeem, North Carolina Central University Melissa Hendrickson, North Carolina State University Haiyong Liu, East Carolina University Kosmas Marinakis, North Carolina State University Todd McFall, Wake Forest University Shahriar Mostashari, Campbell University Jonathan Phillips, North Carolina State University Bobby Puryear, North Carolina State University Jeff Sarbaum, University of North Carolina—Greensboro Peter Schuhmann, University of North Carolina—Wilmington

Robert Shoffner, Central Piedmont Community College Catherine Skura, Sandhills Community College Carol Stivender, University of North Carolina—Charlotte Vera Tabakova, East Carolina University Eric Taylor, Central Piedmont Community College Julianne Treme, University of North Carolina— Wilmington

Hui-Kuan Tseng, University of North Carolina at Charlotte

Robert Whaples, Wake Forest University John Whitehead, Appalachian State University Gary W. Zinn, East Carolina University Rick Zuber, University of North Carolina at Charlotte

OHIO

John P. Blair, Wright State University Bolong Cao, Ohio University—Athens Kyongwook Choi, Ohio University James D'Angelo, University of Cincinnati Darlene DeVera, Miami University Rudy Fichtenbaum, Wright State University Tim Fuerst, Bowling Green University Harley Gill, Ohio State University Leroy Gill, Ohio State University Steven Heubeck, Ohio State University Daniel Horton, Cleveland State University Kristen Keith, University of Toledo Jean Kujawa, Lourdes College Ernest Massie, Franklin University Ida A. Mirzaie, Ohio State University Jay Mutter, University of Akron Mike Nelson, University of Akron Nicholas Noble, Miami University Dennis C. O'Neill, University of Cincinnati Joseph Palardy, Youngstown State University Charles Reichheld, Cuyahoga Community College Teresa Riley, Youngstown State University Rochelle Ruffer, Youngstown State University Kate Sheppard, University of Akron Richard Stratton, University of Akron Albert Sumell, Youngstown State University Steve Szheghi, Wilmington College Melissa Thomasson, Miami University Yaqin Wang, Youngstown State University Bert Wheeler, Cedarville University Kathryn Wilson, Kent State University Sourushe Zandvakili, University of Cincinnati

OKLAHOMA

David Hudgins, University of Oklahoma Bill McLean, Oklahoma State University Denny Myers, Oklahoma City Community College Ed Price, Oklahoma State University Abdulhamid Sukar, Cameron University Zhen Zhu, University of Central Oklahoma

OREGON

Bill Burrows, Lane Community College Tom Carroll, Central Oregon Community College Tim Duy, University of Oregon B. Starr McMullen, Oregon State University Ted Scheinman, Mount Hood Community College Larry Singell, University of Oregon Ayca Tekin-Koru, Oregon State University

PENNSYLVANIA

Bradley Andrew, Juniata College
Mohammad Bajwa, Northampton Community College
Gustavo Barboza, Mercyhurst College
Charles A. Bennett, Gannon University
Cynthia Benzing, West Chester University
Howard Bodenhorn, Lafayette College
Milica Bookman, St. Joseph's University
Robert Brooker, Gannon University

Eric Brucker, Widener University Shirley Cassing, University of Pittsburgh Linda Childs-Leatherbury, Lincoln University Scott J. Dressler, Villanova University Satyajit Ghosh, University of Scranton William L. Goffe, Pennsylvania State University Anthony Gyapong, Pennsylvania State University-Abington

Mehdi Haririan, Bloomsburg University

Andrew Hill, Federal Reserve Bank of Philadelphia

Steven Husted, University of Pittsburgh

James Jozefowicz, Indiana University of Pennsylvania Stephanie Jozefowicz, Indiana University of Pennsylvania

Nicholas Karatjas, Indiana University of Pennsylvania

Mary Kelly, Villanova University

Brendan Kennelly, Lehigh University

Thomas C. Kinnaman, Bucknell University

Christopher Magee, Bucknell University

Katherine McCann, Penn State

Judy McDonald, Lehigh University

Ranganath Murthy, Bucknell University

Hong V. Nguyen, University of Scranton

Cristian Pardo, Saint Joseph's University

Iordanis Petsas, University of Scranton

Denis Raihall, West Chester University

Adam Renhoff, Drexel University

Nicole Sadowski, York College of Pennsylvania

Edward Scahill, University of Scranton

Ken Slaysman, York College of Pennsylvania

Rajeev Sooreea, Pennsylvania State University-Altoona

Rebecca Stein, University of Pennsylvania

Sandra Trejos, Clarion University

Peter Zaleski, Villanova University

Ann Zech, Saint Joseph's University

Lei Zhu, West Chester University

Susan Zumas, Lehigh University

RHODE ISLAND

Jongsung Kim, Bryant University

Leonard Lardaro, University of Rhode Island

Nazma Latif-Zaman, Providence College

SOUTH CAROLINA

Calvin Blackwell, College of Charleston

Ward Hooker, Orangeburg-Calhoun Technical College

Woodrow W. Hughes, Jr., Converse College

John McArthur, Wofford College

Chad Turner, Clemson University

Madelyn Young, Converse College

SOUTH DAKOTA

Joseph M. Santos, South Dakota State University Jason Zimmerman, South Dakota State University

TENNESSEE

Sindy Abadie, Southwest Tennessee Community College Charles Baum, Middle Tennessee State University John Brassel, Southwest Tennessee Community College

Bichaka Fayissa, Middle Tennessee State University Michael J. Gootzeit, University of Memphis Travis Hayes, University of Tennessee-Chattanooga Christopher C. Klein, Middle Tennessee State University Leila Pratt, University of Tennessee at Chattanooga Millicent Sites, Carson-Newman College

TEXAS

Carlos Aguilar, El Paso Community College Rashid Al-Hmoud, Texas Tech University William Beaty, Tarleton State University Klaus Becker, Texas Tech University Alex Brown, Texas A&M University

Jack A. Bucco, Austin Community College-Northridge

and Saint Edward's University

Don Bumpass, Sam Houston State University

Marilyn M. Butler, Sam Houston State University

Mike Cohick, Collin County Community College

Cesar Corredor, Texas A&M University

Steven Craig, University of Houston

Patrick Crowley, Texas A&M University-Corpus Christi

Richard Croxdale, Austin Community College Susan Dadres, Southern Methodist University

David Davenport, McLennan Community College

Harry Ellis, Jr., University of North Texas

Paul Emberton, Texas State University

Diego Escobari, Texas A&M University

Nicholas Feltovich, University of Houston-Main

Charles Harold Fifield, Baylor University

Jamal G. Husein, Angelo State University

Mark Frank, Sam Houston State University

Alejandro Gelves, Midwestern State University

Edgar Ghossoub, University of Texas-San Antonio

Richard Gosselin, Houston Community College-Central

Sheila Amin Gutierrez de Pineres, University of Texas-

Tina J. Harvell, Blinn College-Bryan Campus James W. Henderson, Baylor University

Jane S. Himarios, University of Texas-Arlington

James Holcomb, University of Texas-El Paso

Jamal Husein, Angelo State University

Ansul Islam, University of Houston-Downtown

Karen Johnson, Baylor University

Kathy Kelly, University of Texas-Arlington

Thomas Kemp, Tarrant County College-Northwest

Jim Lee, Texas A&M University-Corpus Christi

Ronnie W. Liggett, University of Texas-Arlington

Akbar Marvasti, University of Houston-Downtown

James Mbata, Houston Community College

Kimberly Mencken, Baylor University

Randy Methenitis, Richland College

Carl Montano, Lamar University

James Moreno, Blinn College

Camille Nelson, Texas A&M University

Michael Nelson, Texas A&M University

Charles Newton, Houston Community College— Southwest College John Pisciotta, Baylor University

Shofiqur Rahman, University of Texas–El Paso

Sara Saderion, Houston Community College—Southwest College

George E. Samuels, Sam Houston State University
David Schutte, Mountain View College
Ivan Tasic, Texas A&M University
David Torres, University of Texas—El Paso
Ross vanWassenhove, University of Houston
Roger Wehr, University of Texas—Arlington
Jim Wollscheid, Texas A&M University—Kingsville
J. Christopher Wreh, North Central Texas College
David W. Yoskowitz, Texas A&M University—Corpus
Christi

Inske Zandvliet, Brookhaven College

UTAH

Chris Fawson, Utah State University Lowell Glenn, Utah Valley State College Aric Krause, Westminster College Arden Pope, Brigham Young University

VERMONT

Nancy Brooks, University of Vermont

VIRGINIA

Lee Badgett, Virginia Military Institute
Lee A. Coppock, University of Virginia
Janelle Davenport, Hampton University
Philip Heap, James Madison University
George E. Hoffer, Virginia Commonwealth University
Oleg Korenok, Virginia Commonwealth University
Larry Landrum, Virginia Western Community College
Frances Lea, Germanna Community College
Carrie Meyer, George Mason University
John Min, Northern Virginia Community College
Eugene Bempong Nyantakyi, West Virginia University
James Roberts, Tidewater Community College—Virginia
Beach

Robert Rycroft, University of Mary Washington Araine A. Schauer, Mary Mount College Sarah Stafford, The College of William & Mary Bob Subrick, James Madison University Susanne Toney, Hampton University Michelle Vachris, Christopher Newport University James Wetzel, Virginia Commonwealth University George Zestos, Christopher Newport University

WASHINGTON

Genevieve Briand, Washington State University Andrew Ewing, University of Washington Stacey Jones, Seattle University Dean Peterson, Seattle University Robert Rosenman, Washington State University

WEST VIRGINIA

Jacqueline Agesa, Marshall University Richard Agesa, Marshall University

WISCONSIN

Peng Huang, Ripon College Marina Karabelas, Milwaukee Area Technical College Elizabeth Sawyer Kelly, University of Wisconsin– Madison

Pascal Ngoboka, University of Wisconsin–River Falls Kevin Quinn, St. Norbert College John R. Stoll, University of Wisconsin–Green Bay

WYOMING

Robert Godby, University of Wyoming

DISTRICT OF COLUMBIA

Leon Battista, American Enterprise Institute Michael Bradley, George Washington University Colleen M. Callahan, American University Robert Feinberg, American University Walter Park, American University

INTERNATIONAL

Minh Quang Dao, Carleton University-Ottawa, Canada

A Word of Thanks

Once again, we benefited greatly from the dedication and professionalism of the Pearson Economics team. Executive Editor David Alexander's energy and support were indispensable. David helped mold the presentation and provided words of encouragement whenever our energy flagged. Executive Development Editor Lena Buonanno worked tirelessly to ensure that this text was as good as it could be and to coordinate the many moving parts involved in a project of this magnitude. This new edition posed particular challenges, and we remain astonished at the amount of time, energy, and unfailing good humor she brings to this project. As we worked on the first edition, former Director of Key Markets David Theisen provided invaluable insight into how best to structure a principles text. His advice helped shape nearly every chapter. Lindsey Sloan managed all aspects of the media resources and helped keep both them and the print book on schedule. Carla Thompson managed the entire production process, and Sarah Dumouchelle managed the extensive supplement package that accompanies the book. Carla Thompson and Jonathan Boylan turned our manuscript pages into a beautiful published book. Editorial Assistant Michelle Zeng assisted the team in completing several tasks to help produce both the media resources and the book. We received excellent research assistance on this and previous editions from Dante DeAntonio, Ed Timmons, Matthew Saboe, David Van Der Goes, and Jason Hockenberry. We thank Elisa Adams, Pam Smith, Elena Zeller, Jennifer Brailsford, Lindsay K. Clark, Deborah Crowell, Ellen Vandevort Wolf, and Cindy O'Brien for their careful proofreading of firstand second-round page proofs. Over all editions of our books, we received helpful feedback and recommendations from Lehigh University faculty colleagues Frank R. Gunter, Thomas J. Hyclak, and Robert J. Thornton.

As instructors, we recognize how important it is for students to view graphs that are clear and accessible. We are fortunate to have Fernando Quijano render all the figures in our books and also our supplements. Market feedback on the figures continues to be positive. We extend our thanks to Fernando not only for collaborating with us and creating the best figures possible but also for his patience with our demanding schedule.

This sixth edition has several media components, which required skilled and patient creators and developers. We extend special thanks to Andy Taylor of Hodja Media for preparing the video clips and to Paul Graf of the University of Indiana–Bloomington for preparing the graph animations. These videos and animations are an important part of our revision.

A good part of the burden of a project of this magnitude is borne by our families. We appreciate the patience, support, and encouragement of our wives and children.



Economics